

DryLine® Dehydrator, Low-pressure membrane, 2.0–5.0 psig, with summary alarm, 240 Vac, 50/60 Hz

#### **OBSOLETE**

This product was discontinued on: May 1, 2018

#### **Product Classification**

Product TypeDehydratorProduct BrandDryLine®

### General Specifications

Alarm Type Summary

**Circuit Breaker Requirement** Electrical connections require separate circuits for dehydrator installation

Cut In Pressure 14 kPa | 2.031 psig

Cut In/Out Pressure Type Factory set

Cut Out Pressure34 kPa | 4.931 psigDehydrator TypeAutomatic Membrane

**Dew Point** Better than -45 °C (-50 °F) at 95% RH at +40 °C (+104 °F)

**Excess-Run Alarm** 10 minutes, factory set

Flow Rate, nominal 56.3 SLPM

**Low-Pressure Alarm** 68 mbar | 7 kPa | 1 psig

Mounting Floor
Port Count 1

**Port Type** 3/8 in PE tube

Power Cord Europe power cord with stripped leads | USA power cord

Dimensions

**Product Height** 266.7 mm | 10.5 in

Page 1 of 7



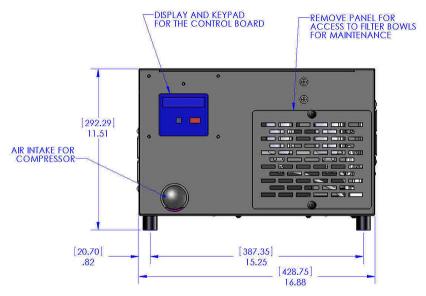
 Product Width
 431.8 mm | 17 in

 Product Depth
 381 mm | 15 in

Volume Capacity, maximum $31.149 \text{ m}^3 \mid 1100 \text{ ft}^3$ Volume Capacity, minimum $2.832 \text{ m}^3 \mid 100.001 \text{ ft}^3$ 



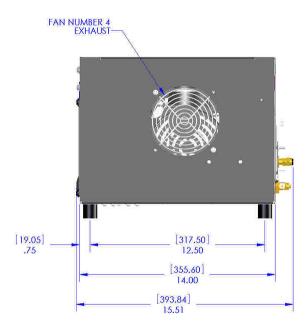
### Outline Drawing-Front



#### **SAHARA FRONT VIEW**

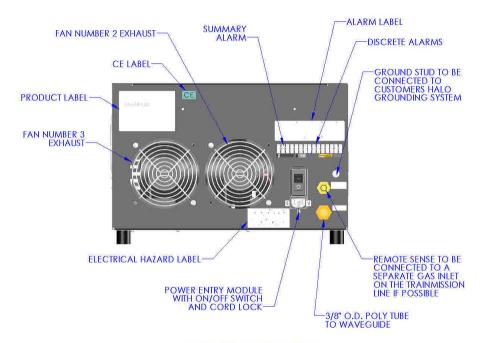
- THIS UNIT IS DESIGNED TO SET ON A COUNTER OR THE FLOOR DUE TO ITS WEIGHT.
   MAKE SURE TO LEAVE PLENTY OF ROOM AROUND THE UNIT FOR AIRFLOW AND COOLING.
   DIMENSIONS ARE AS FOLLOWES: [] MILLIMETERS, INCHES

## Outline Drawing-Side



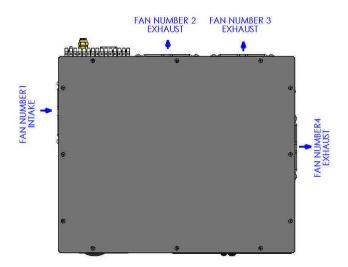
**SAHARA SIDE VIEW** 

### Outline Drawing-Back



SAHARA BACK VIEW

### Outline Drawing-Top



#### **SAHARA TOP VIEW**

#### **Electrical Specifications**

**Alarm Contact Rating** Form C dry contacts, 2 amps at 30 Vdc

Power Consumption, average925 WPower Frequency60/50 HzPower PhaseSingleSuggested Circuit Breaker Size30 A

Voltage 240 Vac ±10%

Voltage Type ac

#### **Environmental Specifications**

**Operating Temperature**  $-10 \,^{\circ}\text{C} \text{ to } +40 \,^{\circ}\text{C} \text{ (+14 }^{\circ}\text{F to } +104 \,^{\circ}\text{F)}$ 

Packaging and Weights

Included 3/8 in polyethylene tubing | 90° elbow fitting | Ball valve | Male connector

fitting | PTFE tape | Power cord | Power cord connector lock | Screws

**Weight, net** 25 kg | 55.115 lb

Page 6 of 7



## Regulatory Compliance/Certifications

Agency Classification

CHINA-ROHS Above maximum concentration value

ROHS Compliant/Exempted

50)