
F4WLCLCAM

Base Product



SingleMode LC/UPC to LC/UPC, InstaPATCH® 360 Ruggedized Fiber Fanout Cable Assembly, 144-Fiber, LSZH, B2ca

Product Classification

Regional Availability Europe | Middle East/Africa

Portfolio CommScope®

Product Type Ruggedized fanout

Product Brand SYSTIMAX InstaPATCH® 360

Ordering Note For lengths greater than 999 ft (304 m), orders must be in

meters | Minimum length may vary based on cable configuration | Not

available in the United States or Canada

General Specifications

Color, connector A Blue Blue Color, connector B

Construction Type Stranded

Furcation Color Yellow LC/UPC

Interface, Connector B LC/UPC

Jacket Color Yellow

Method B **Polarity**

Fibers per Subunit, quantity 12

Total Fibers, quantity 144

Dimensions

Interface, Connector A

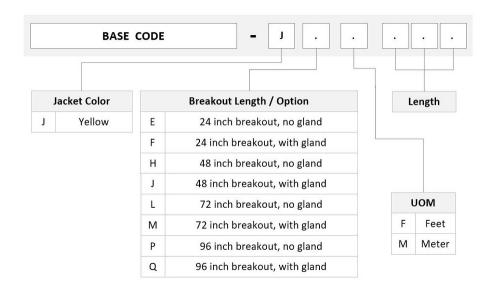
Cable Assembly Length Range (m) 3 - 305Cable Assembly Length Range (ft) 7 – 999

Diameter Over Jacket 12.9 mm | 0.508 in

Ordering Tree



F4WLCLCAM



Mechanical Specifications

Cable Retention Strength, maximum 11.24 lb @ 0 $^{\circ}$ | 4.40 lb @ 90 $^{\circ}$

Optical Specifications

Fiber Mode Singlemode

Fiber Type G.652.D | G.657.A1, TeraSPEED®

Insertion Loss, maximum, connector A 0.4 dB
Insertion Loss, maximum, connector B 0.4 dB
Return Loss, minimum, connector A 50 dB
Return Loss, minimum, connector B 50 dB

Environmental Specifications

Operating Temperature $-10 \,^{\circ}\text{C}$ to $+60 \,^{\circ}\text{C}$ (+14 $^{\circ}\text{F}$ to +140 $^{\circ}\text{F}$)

EN50575 CPR Cable EuroClass Fire Performance B2ca

Environmental Space Indoor | Low Smoke Zero Halogen (LSZH)

Regulatory Compliance/Certifications

Agency Classification

CHINA-ROHS Below maximum concentration value

ISO 9001:2015 Designed, manufactured and/or distributed under this quality management system

COMMSCOPE®

F4WLCLCAM

REACH-SVHC Compliant as per SVHC revision on www.commscope.com/ProductCompliance

ROHS Compliant UK-ROHS Compliant



Included Products

760248531 N-144-MP-8G1-F12YL/20T/B2 Fiber indoor cable, Low Smoke Zero Halogen Riser MPO Trunk Cable, 144 fiber multi-unit with 12 fiber 2.0mm subunits, Gel-free, Singlemode G.657.A2/B2, Feet jacket marking, Yellow jacket color, B2ca flame rating



760248531 | N-144-MP-8G1-F12YL/20T/B2



Fiber indoor cable, Low Smoke Zero Halogen Riser MPO Trunk Cable, 144 fiber multi-unit with 12 fiber 2.0mm subunits, Gel-free, Singlemode G.657. A2/B2, Feet jacket marking, Yellow jacket color, B2ca flame rating

Product Classification

Regional Availability

Asia | Australia/New Zealand | EMEA | Latin America | North

America

 Portfolio
 CommScope®

 Product Type
 Fiber indoor cable

Product Series N-MP

General Specifications

Cable Type MPO trunk cable

Construction Type Non-armored

Subunit TypeGel-freeJacket ColorYellowJacket MarkingFeet

Subunit, quantity 12
Fibers per Subunit, quantity 12

Total Fiber Count 144


Dimensions

Buffer Tube/Subunit Diameter2 mm | 0.079 inDiameter Over Jacket12.9 mm | 0.508 in

Representative Image



760248531 | N-144-MP-8G1-F12YL/20T/B2



Mechanical Specifications

Minimum Bend Radius, loaded 194 mm | 7.638 in

Minimum Bend Radius, unloaded 129 mm | 5.079 in

Tensile Load, long term, maximum 200 N | 44.962 lbf

Tensile Load, short term, maximum 667 N | 149.948 lbf

Compression 10 N/mm | 57.101 lb/in

Compression Test Method FOTP-41 | IEC 60794-1 E3

Flex 25 cycles

FIEX Test Method FOTP-104 | IEC 60794-1 E6

Impact 5.88 N-m | 52.042 in lb

Impact Test Method FOTP-25 | IEC 60794-1 E4

Strain See long and short term tensile loads

Strain Test Method FOTP-33 | IEC 60794-1 E1

Twist 10 cycles

Twist Test Method FOTP-85 | IEC 60794-1 E7

Vertical Rise, maximum 114 m | 374.016 ft

Optical Specifications

Fiber Type G.657.A2/B2 | OS2

Environmental Specifications

Installation temperature $0 \, ^{\circ}\text{C} \, \text{to} + 50 \, ^{\circ}\text{C} \, (+32 \, ^{\circ}\text{F} \, \text{to} + 122 \, ^{\circ}\text{F})$ Operating Temperature $0 \, ^{\circ}\text{C} \, \text{to} + 60 \, ^{\circ}\text{C} \, (+32 \, ^{\circ}\text{F} \, \text{to} + 140 \, ^{\circ}\text{F})$ Storage Temperature $-40 \, ^{\circ}\text{C} \, \text{to} + 60 \, ^{\circ}\text{C} \, (-40 \, ^{\circ}\text{F} \, \text{to} + 140 \, ^{\circ}\text{F})$

Page 5 of 6



760248531 | N-144-MP-8G1-F12YL/20T/B2

Cable Qualification Standards ANSI/ICEA S-83-596 | Telcordia GR-409

EN50575 CPR Cable EuroClass Fire PerformanceB2caEN50575 CPR Cable EuroClass Smoke Ratings1aEN50575 CPR Cable EuroClass Droplets Ratingd0EN50575 CPR Cable EuroClass Acidity Ratinga1

Environmental Space Low Smoke Zero Halogen (LSZH) | Riser

Flame Test Listing NEC OFNR-ST1 (ETL) and c(ETL)

1666 | UL 1685

Environmental Test Specifications

Heat Age 0 °C to +85 °C (+32 °F to +185 °F)

Heat Age Test Method IEC 60794-1 F9

Low High Bend0 °C to +60 °C (+32 °F to +140 °F)Low High Bend Test MethodFOTP-37 | IEC 60794-1 E11Temperature Cycle0 °C to +70 °C (+32 °F to +158 °F)

Temperature Cycle Test Method FOTP-3 | IEC 60794-1 F1

Packaging and Weights

Cable weight 179.8 kg/km | 120.82 lb/kft

* Footnotes

Operating Temperature Specification applicable to non-terminated bulk fiber cable

