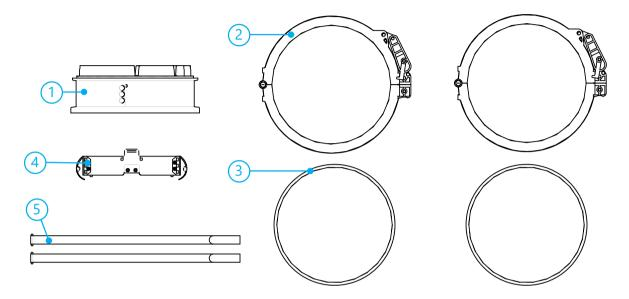
TC-1544-IP Rev. A, February 2022



FIST-GC02-BE2BF extension kit

Kit contents 1



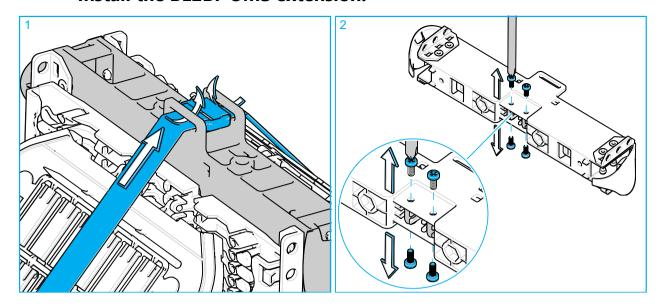
N°	Description	Qty
1	collar	1
2	clamp	2
3	O-ring	2
4	UMS extension	1
5	Hook and loop fasteners	2

UMS units

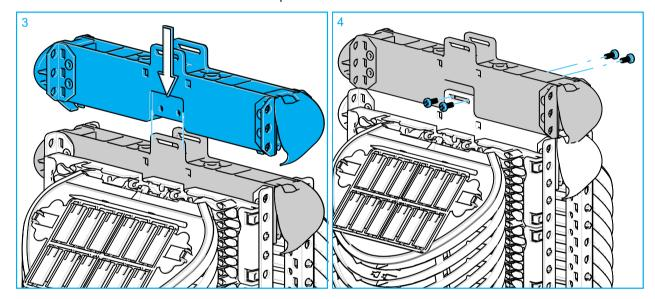
This extension kit provides an additional 8 UMS units (2 already free on the closure +6 new) to each side.

Install the BE2BF UMS extension.

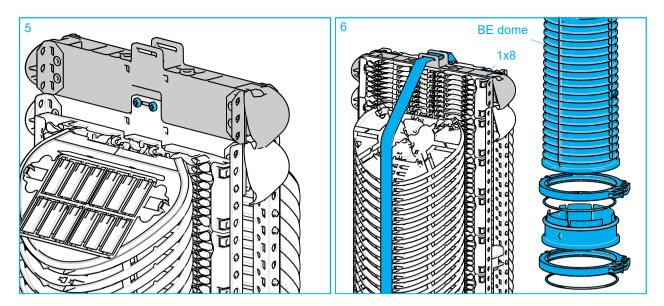
3



- 1 Remove the current hook and loop fasteners.
- 2 Loosen the 4 screws of the UMS extension and put these aside.



- 3 Position the UMS extension on the top bracket as shown.
- 4 Insert the 4 screws again and secure.



- 5 UMS extension installed.
- 1 1x8 grooveplate can now be added (8 UMS units) per side. These grooveplates are not a part of the kit. Install the new hook and loop fasteners, seals, collar and clamps, reuse the current BE dome.