

DryLine® Dehydrator, Low-pressure membrane, 2.0–5.0 psig, with discrete alarm, 240 Vac, 50/60 Hz

OBSOLETE

This product was discontinued on: May 1, 2018

Product Classification

Product Type Dehydrator
Product Brand DryLine®

General Specifications

Alarm Type Discrete

Circuit Breaker Requirement Electrical connections require separate circuits for dehydrator installation

Cut In Pressure 14 kPa | 2.031 psig

Cut In/Out Pressure Type Factory set

Cut Out Pressure34 kPa | 4.931 psigDehydrator TypeAutomatic Membrane

Dew Point Better than -45 °C (-50 °F) at 95% RH at +40 °C (+104 °F)

Excess-Run Alarm 10 minutes, factory set

Flow Rate, nominal 56.3 SLPM

High-Humidity Alarm7.5% RH, factory setLow-Pressure Alarm68 mbar | 7 kPa | 1 psig

Mounting Floor
Port Count 1

Port Type 3/8 in PE tube

Power Cord Europe power cord with stripped leads | USA power cord

Power-Fail Alarm Loss of input power



Page 1 of 7

Dimensions

 Product Height
 266.7 mm | 10.5 in

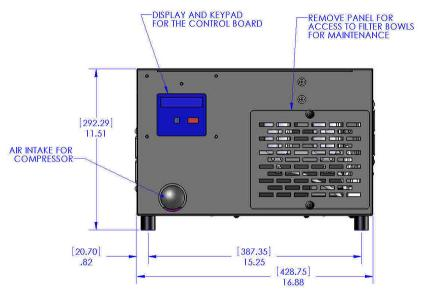
 Product Width
 431.8 mm | 17 in

 Product Depth
 381 mm | 15 in

Volume Capacity, maximum $31.149 \, \text{m}^3 \, \mid \, 1100 \, \text{ft}^3$ Volume Capacity, minimum $2.832 \, \text{m}^3 \, \mid \, 100.001 \, \text{ft}^3$



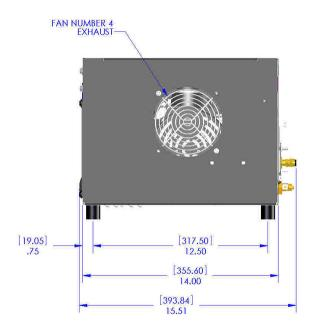
Outline Drawing-Front



SAHARA FRONT VIEW

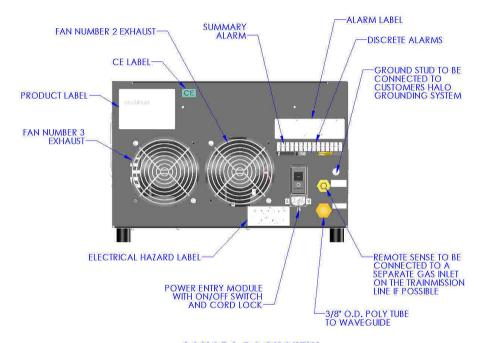
- THIS UNIT IS DESIGNED TO SET ON A COUNTER OR THE FLOOR DUE TO ITS WEIGHT.
 MAKE SURE TO LEAVE PLENTY OF ROOM AROUND THE UNIT FOR AIRFLOW AND COOLING.
 DIMENSIONS ARE AS FOLLOWES: [] MILLIMETERS, INCHES

Outline Drawing-Side



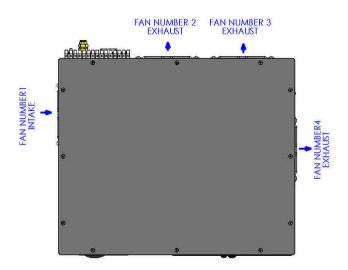
SAHARA SIDE VIEW

Outline Drawing-Back



SAHARA BACK VIEW

Outline Drawing-Top



SAHARA TOP VIEW

Electrical Specifications

Alarm Contact Rating Form C dry contacts, 2 amps at 30 Vdc

Power Consumption, average925 WPower Frequency60/50 HzPower PhaseSingleSuggested Circuit Breaker Size30 A

Voltage 240 Vac ±10%

Voltage Type ac

Environmental Specifications

Operating Temperature $-10 \, ^{\circ}\text{C} \text{ to } +40 \, ^{\circ}\text{C} \text{ (+14 } ^{\circ}\text{F to } +104 \, ^{\circ}\text{F)}$

Packaging and Weights

Included 3/8 in polyethylene tubing | 90° elbow fitting | Ball valve | Male connector

fitting | PTFE tape | Power cord | Power cord connector lock | Screws

Weight, net 25 kg | 55.115 lb

ANDREW® an Amphenol company

Regulatory Compliance/Certifications

Agency Classification

CHINA-ROHS Above maximum concentration value

ROHS Compliant/Exempted UK-ROHS Compliant/Exempted

