

### Ultra Compact Octa Diplexer 2300-2400/2570-2595 MHz, No dc bypass

- Nex10 connectors on BTS side and 4.3-10 connectors on ANT side
- Industry leading PIM performance
- Ideal for small cell applications
- Compact form factor with reduced size and weight
- Suitable for space limited applications like Metro Cell, Lamp Pole and Concealment Solution
- Clam shell configuration

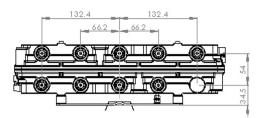
Product Classification	
Product Type	Diplexer
General Specifications	
Color	Gray
Modularity	8-Octa
Mounting	Pole   Wall
Mounting Pipe Hardware	Band clamps (2)
Mounting ripe nardware	Bana blamps (2)
Dimensions	
•	83 mm   3.268 in
Dimensions	
Dimensions Height	83 mm   3.268 in
Dimensions Height Width	83 mm   3.268 in 358.5 mm   14.114 in

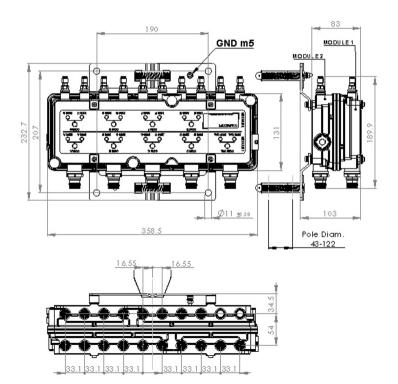
## Outline Drawing

Page 1 of 4



©2025 ANDREW, an Amphenol company. All rights reserved. Amphenol and ANDREW are registered trademarks of Amphenol and/or its affiliates in the U.S. and other countries. All product names, trademarks and registered trademarks are property of their respective owners. Revised: May 15, 2025





## Electrical Specifications

Impedance

50 ohm

## Electrical Specifications, dc Power/Alarm

dc/AISG Pass-through Method	No dc/AISG pass-through
dc/AISG Pass-through, combiner	dc/AISG blocking on all ports
dc/AISG Pass-through, demultiplexer	dc/AISG blocking on all ports
Lightning Surge Current	5 kA
Lightning Surge Current Waveform	8/20 waveform

## Electrical Specifications

Sub-module

1 | 2

1 | 2

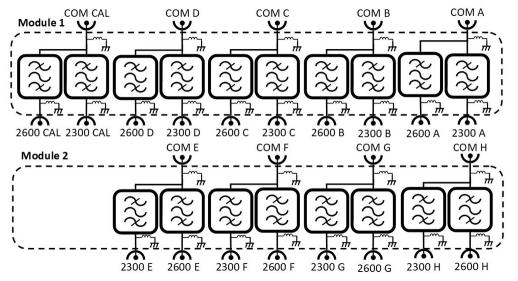
Page 2 of 4



©2025 ANDREW, an Amphenol company. All rights reserved. Amphenol and ANDREW are registered trademarks of Amphenol and/or its affiliates in the U.S. and other countries. All product names, trademarks and registered trademarks are property of their respective owners. Revised: May 15, 2025

Branch	1	2
Port Designation	Port 2300-2400	Port 2570-2595
Electrical Specifications, Band Pass		
Frequency Range, MHz	2300-2400	2570-2595
Insertion Loss, typical, dB	0.2	0.3
Return Loss, typical, dB	20	19
Isolation, typical, dB	35	35
Input Power, RMS, maximum, W	100	100
Input Power, PEP, maximum, W	500	500
3rd Order PIM, typical, dBc	-155	-155
3rd Order PIM Test Method	2 x 20 W CW tones	2 x 20 W CW tones

## Block Diagram



### **Environmental Specifications**

Operating Temperature	-40 °C to +65 °C (-40 °F to +149 °F)
Corrosion Test Method	IEC 60068-2-11, 30 days
Environmental Test Method	ETSI EN 300 019-1-4
Ingress Protection Test Method	IEC 60529:2001, IP67

#### Packaging and Weights

Included

Mounting hardware

ANDREW an Amphenol company

©2025 ANDREW, an Amphenol company. All rights reserved. Amphenol and ANDREW are registered trademarks of Amphenol and/or its affiliates in the U.S. and other countries. All product names, trademarks and registered trademarks are property of their respective owners. Revised: May 15, 2025

Page 3 of 4

Volume	3.9 L
Weight, net	6.3 kg   13.889 lb
Weight, without mounting hardware	5.8 kg   12.787 lb

Page 4 of 4



©2025 ANDREW, an Amphenol company. All rights reserved. Amphenol and ANDREW are registered trademarks of Amphenol and/or its affiliates in the U.S. and other countries. All product names, trademarks and registered trademarks are property of their respective owners. Revised: May 15, 2025