CATALOG NUMBER	FITTING TYPE REF	BRACKET ATTACHMENT DETAIL
FGS-MH9E-F-VS	I2" 90° HORIZ ELBOW	DETAIL A (SHEET 2)
FGS-MHRT-F-VS	I2" TEE	DETAIL B (SHEET 2)
FGS-MHRT-F/B-VS	12" TEE, 6" EXIT	DETAIL C (SHEET 2)
FGS-MHXP-F-VS	12" CROSS	DETAIL D (SHEET 3)
FGS-MHXP-B/F-VS	I2" CROSS, 6" EXIT	DETAIL E (SHEET 3)
FGS-MDSP-F-VS	I2" DOWNSPOUT	DETAIL F (SHEET 3)
FGS-MH4E-H-VS	24" 45° HORIZ ELBOW	DETAIL G (SHEET 4)
FGS-MHRT-H/F-VS	24" TEE, I2" EXIT	DETAIL H (SHEET 4)
FGS-MHXP-F/H-VS	24" CROSS, I2" EXIT	DETAIL J (SHEET 4)
FGS-MHXP-H-VS	24" CROSS	DETAIL K (SHEET 4)

В

В

 ∇

4

CUSTOMER NOTES:

I. KIT INCLUDES VARIABLE SUPPORT BRACKETS AND I/4 THREAD FORMING SCREWS.

А

- 2. FITTINGS SHOWN ARE FOR REFERENCE ONLY.
- 3. ASSEMBLE BRACKETS, WITH BENTS TABS FLUSH AGAINST FITTING RIBS, AS SHOWN IN FIGURES. TIGHTEN SCREWS COMPLETELY

А

4

2

 ∇

3

\cap		
\bigcirc		

|--|

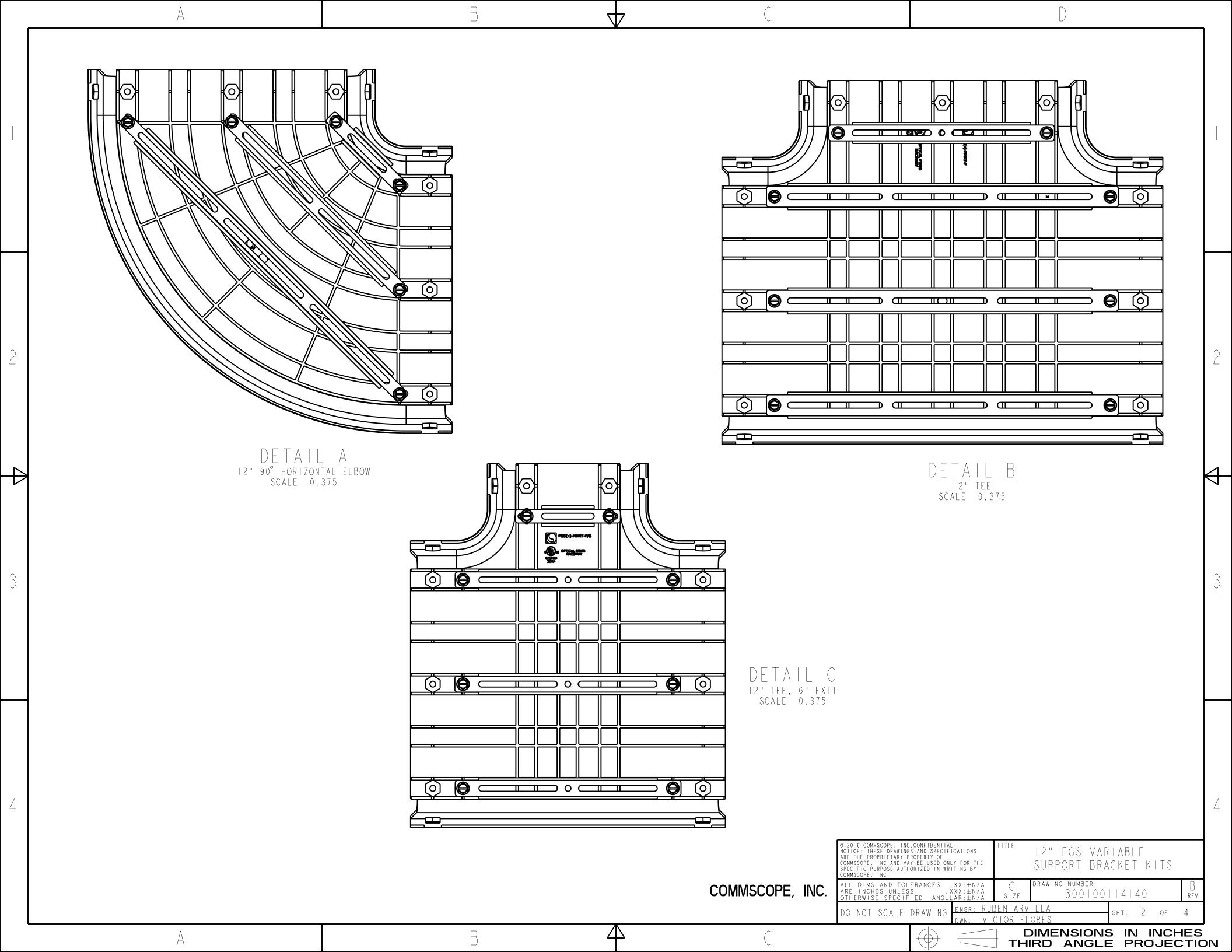
R E V.	MCO	DWN	DATE
А	40026918MCO	VFV	02-FEB-16
В	8000019186	SC	24 - JAN - I7

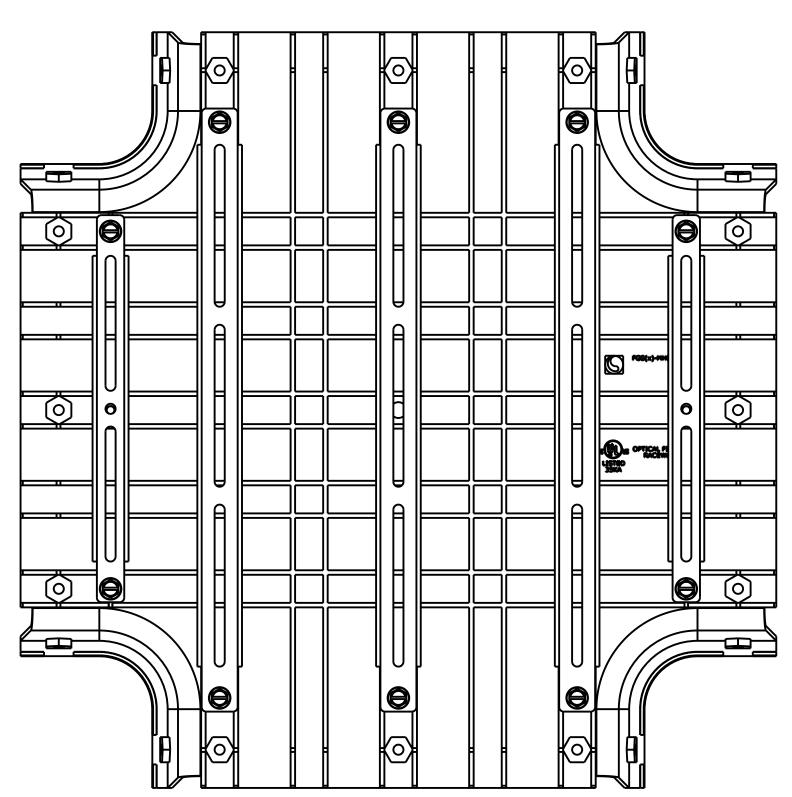
/	
	Γ

2

3

	© 2016 COMMSCOPE, INC.CONFIDENTIAL NOTICE: THESE DRAWINGS AND SPECIFICATIONS ARE THE PROPRIETARY PROPERTY OF COMMSCOPE, INC.AND MAY BE USED ONLY FOR THE SPECIFIC PURPOSE AUTHORIZED IN WRITING BY COMMSCOPE, INC.	I2" FGS VARIABLE SUPPORT BRACKET KITS	
COMMSCOPE, INC.	ALL DIMS AND TOLERANCES .XX:±N/A ARE INCHES UNLESS .XXX:±N/A OTHERWISE SPECIFIED ANGULAR:±N/A	C DRAWING NUMBER SIZE 300100114140	B rev
	DO NOT SCALE DRAWING ENGR: RUE	BEN ARVILLA SHT. OF CTOR FLORES	4
C		DIMENSIONS IN INC THIRD ANGLE PROJE	

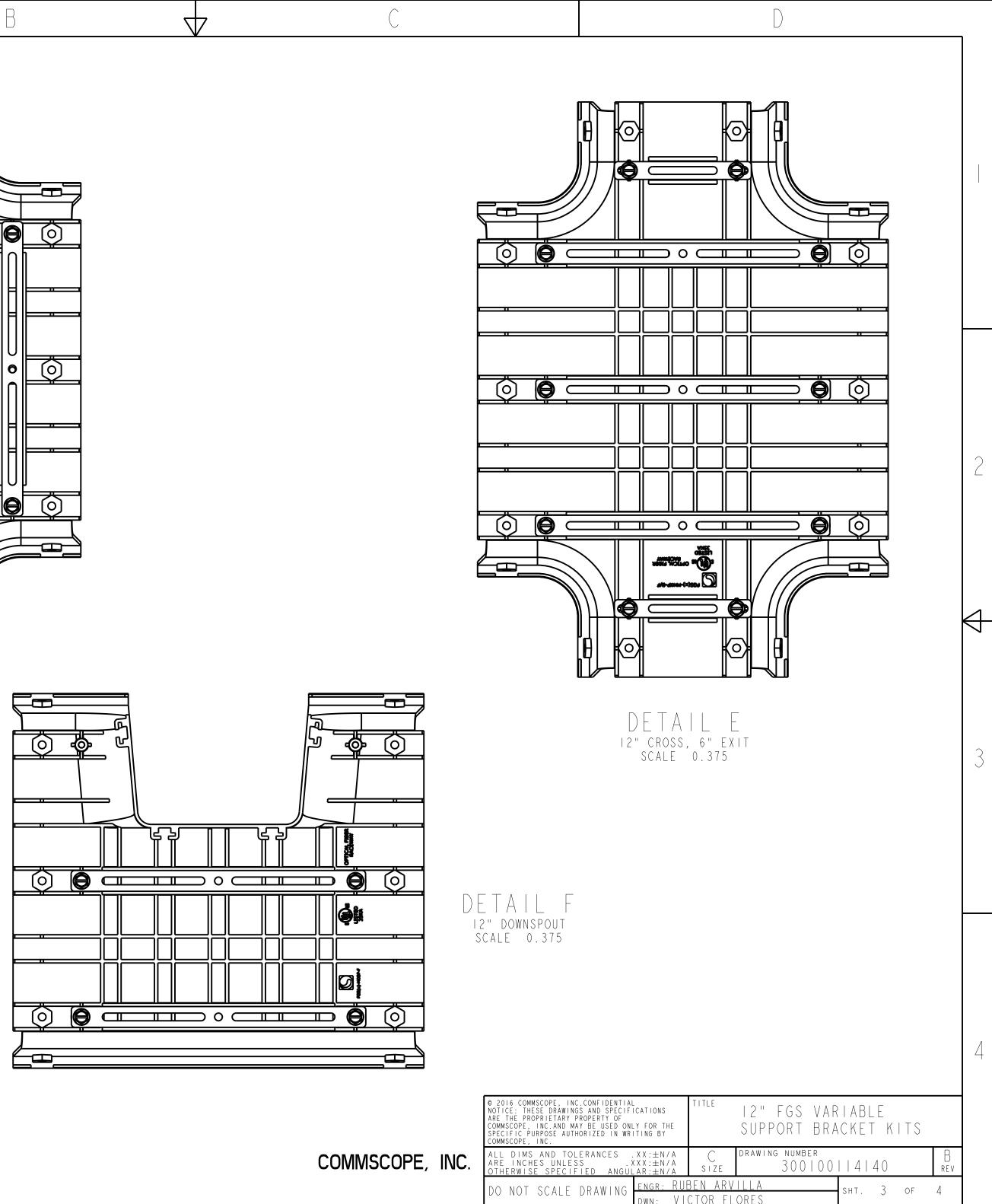




А

DETAIL D I2" CROSS SCALE 0.375

А



4

 $\left(\right)$

 (Φ)

В

4

2

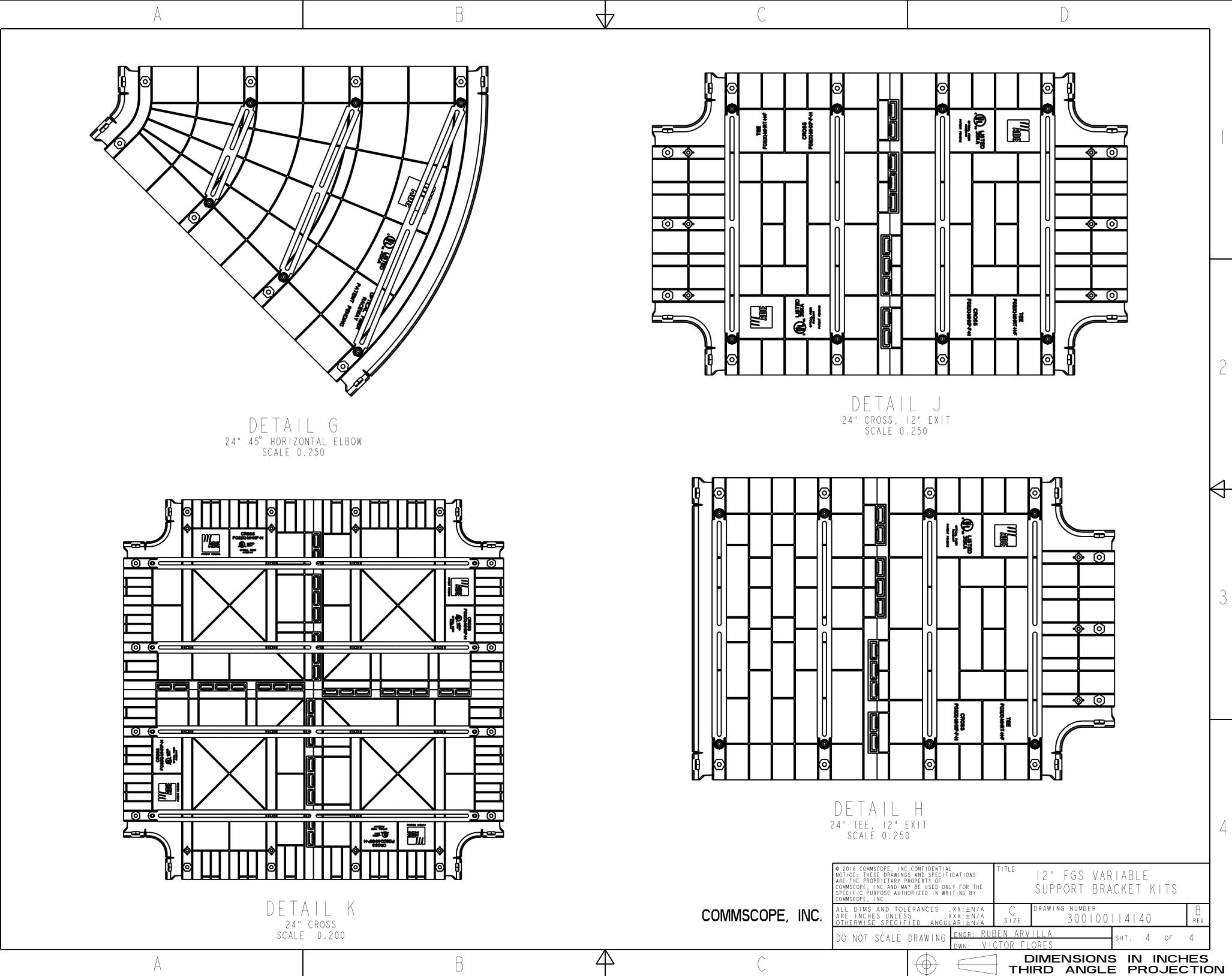
3

2

3

4

DIMENSIONS IN INCHES THIRD ANGLE PROJECTION



 \mathcal{I}

ゼ

3

4

2

 \blacksquare

3

4

B rev

4