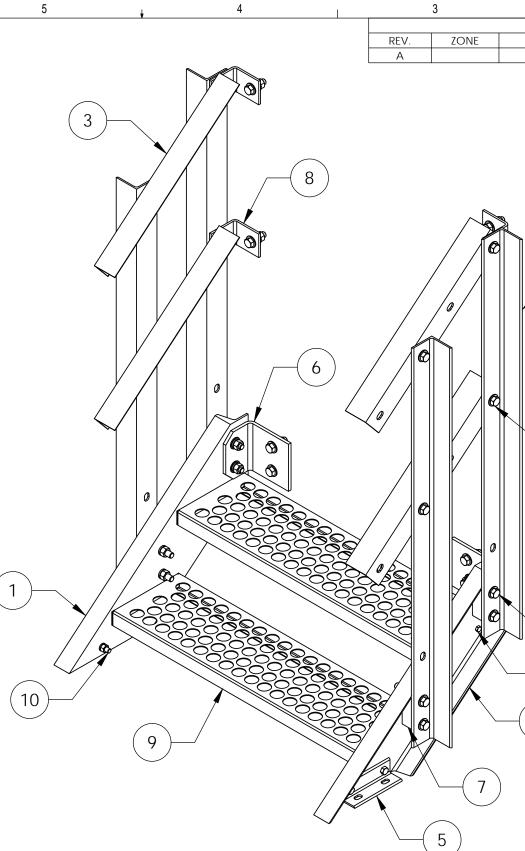
		8	7	6	
	ITEM	PART NO.	DESCRIPTION	QTY.	WEIGHT
	1	MTC90552.01	RIGHT STAIR LEG	1	23.99 LBS
	2	MTC90552.02	LEFT STAIR LEG	1	23.99 LBS
	3	MTC90552.03	STEP HANDRAIL	4	12.45 LBS
	4	MTC7902.04	HANDRAIL POST	4	15.59 LBS
	5	MTC9016.05	STAIR ANCHOR CLIP	2	1.32 LBS
D	6	MTC9016.08	STEP CHANNEL MOUNTING ANGLE	2	5.57 LBS
	7	MTC9016.07	RAILING SPACER	4	1.40 LBS
	8	MTC9055.05	HANDRAIL CLIP	4	1.42 LBS
	9	MTC9722.09	10" X 36" STAIR GRIP STEP	2	20.59 LBS
	10	GB-04145	1/2" X 1-1/2" GALV BOLT KIT	4	0.27 LBS
	11	GB-05405	5/8" X 4" GALV BOLT KIT	8	0.27 LBS
	12	GB-05205	5/8" X 2" GALV BOLT KIT	16	0.27 LBS
	13	GWF-05	5/8" GALV FLAT WASHER	44	0.01 LBS
	14	GB-03125	3/8" X 1-1/4" GALV BOLT KIT	8	0.27 LBS
	15	GWF-03	3/8" GALV FLAT WASHER	8	0.01 LBS

С

В

А

8



4

Ť	4		0		
	DO NOT SCALE THIS	PRINT		218.60 LBS	_
	REMOVE BURRS AND BREAK EDGES .003)	A	WEIGHT	_
	.XXX= ± .03 REMOVE BURRS AND BREAK EDGES .003	-		GALV A123	
	$.XX = \pm .06$ FRACTIONS	S ± 1/32	REVISION:	FINISH:	
	$X = \pm .12$ ANGLES		11/23/10	A36, A500,	A56
	TOLERANCES UNLESS OTHERWISE	SPECIFIED:	DATE:	MATERIAL:	
	ALL DIMENSIONS ARE IN INCHE		TP	NTS	
	Andrew Corporation.		CHECKED BY:	SCALE:	
	These drawings and specifications are th property of ANDREW CORPORATION and r only for the specific purpose authorized Andrew Corporation.	nay be used in writing by	MSM	1 of 2	
	These drawings and specifications are th	e proprietary	DRAWN BY:	SHEET:	

NOTES: 1. ALL METRIC DIMENSIONS ARE IN BRACKETS.

7

6

5

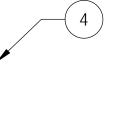
		2	
		REVISIONS	
DATE	BY DA	DESCRIPTION	
/23/10	MSM 11/23	INITIAL RELEASE	
/23	MSM 11/23	INITIAL RELEASE	

D

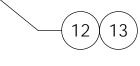
С

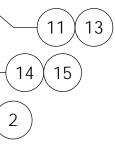
В

А



3





2	PART NUMBER EQ-STEP-2
	STAIRS 2 STEPS W/ HANDRAIL
0, A568	BRANNE TIPE: ASSEMBLY DRAWING
23	ORLAND PARK, IL. 60462
BS	ANDREW ® U.S.A.
	2 1

