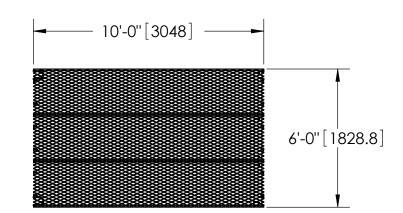
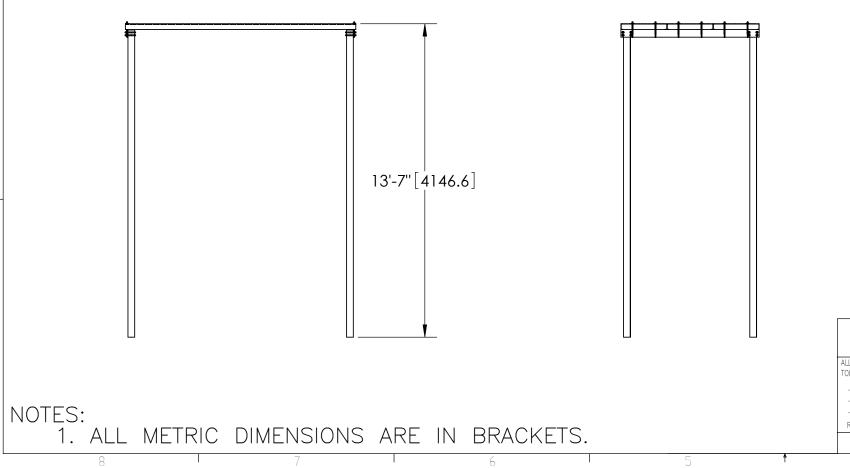
					1		0			
[ITEM	PART NO.			DESCR	RIPTION		QTY.	W	EIGHT
	1	IC0601		6' ICE SHIELD SUPPORT BRACKET			1	38.	89 LBS	
	2	WB-CY210		SAFE	ETY GRA	ATING 24" X 10'			111	.00 LBS
	3	MF-130	Ø3.5" (3.5" O.D. X 13'-4" DIRECT BURIAL PIPE COLUMN					101	.38 LBS
	4	GUB-4355		1/2" X 3	3-5/8" X 🤅	5" GALV	U-BOLT	8	0.5	57 LBS
	5	GJB0380		8	3" GALV .	J-BOLT KI	T	12	0.2	25 LBS
	6	MT-387	SQUAF	RE WASH	ER, 1-1/2	" X 1-5/8	" W/ 7/16" HOLE	12	0.1	12 LBS
	7	GWL-03		3/8"	GALV LO	DCK WAS	SHER	12	0.0	DO LBS
	8	GN-03		3	8/8" GAL`	V HEX NL	JT	12	0.0	D1 LBS
[

D





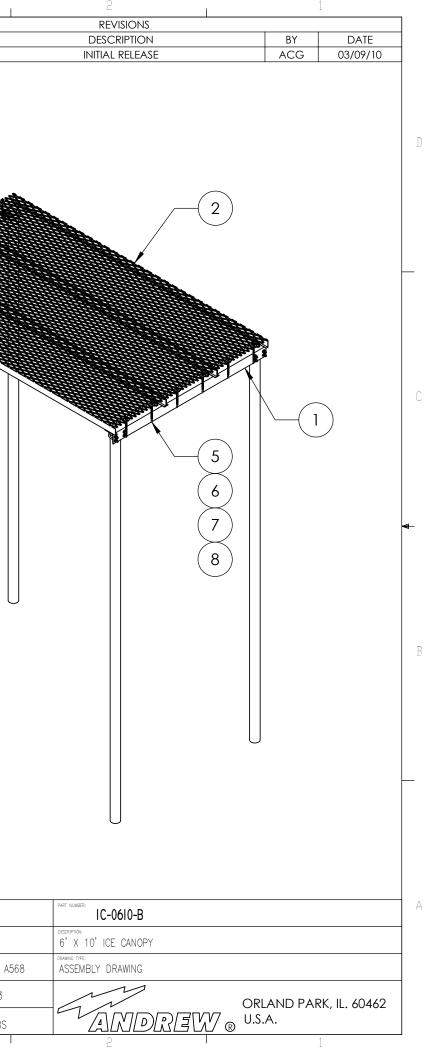
These drawings and specifications are the proprietary property of ANDREW CORPORATION and may be used only for the specific purpose authorized in writing by Andrew Corporation. WN BY: ACG 1 of 1 iecked by: TP NTS ALL DIMENSIONS ARE IN INCHES U.O.S. TOLERANCES UNLESS OTHERWISE SPECIFIED: $X = \pm .06$ $XX = \pm .03$ $XXX = \pm .010$ ANGLES ±2° FRACTIONS ±1/32 03/09/10 A36, A53, A568 REVISION: GALV A123 REMOVE BURRS AND BREAK EDGES .005 Α DO NOT SCALE THIS PRINT 789.14 LBS 4

3

4

3

REV. ZONE А



2