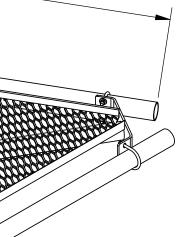
	8	7	6	l	5	4	3		2	1	
	TEM PART NO.	DESCRIPTION	QTY.	WEIGHT			REV. ZO		REVISIONS	DV	DATE
	1 MT196.01	Low Profile Co-Location Platform 12 31/2" O.D. X 14'-6" GALV. PIPE	2'-6" 3	155.55 LBS 109.73 LBS	E>		A REV. 20		INITIAL RELEASE	BY DI 0	02/29/05
	2 MT-547-174 3 MT196.17	MT196 Pipe Mount Plate	3	2.49 LBS	~		В	NEW DESIG	GN OF ITEM #2 & UPDATE HARDWARE KIT	ACG	08/12/08
	4 GB-0520A	· · ·		0.30 LBS			C D		UPDATE RINGMOUNT PDATE VIEWS ON SHEETS 3 AND 4		08/02/11 02/20/13
	5 GUB-4355	5/8" X 2" GALV BOLT KIT (A325) 1/2" X 3-5/8" X 5" GALV U-BOLT K		0.30 LB3			E		UPDATE MT19601		02/20/13
	6 GB-04145	1/2" X 1-1/2" GALV BOLT KIT	12	0.13 LBS			<u></u>				
D	7 GWF-04	1/2" GALV FLAT WASHER	12	0.03 LBS							
	8 MT38440	3/4" X 40" GALV THREADED ROD GRA		4.98 LBS							
	9 RM3060	30"-60" Ring Mount Weldment		63.09 LBS							
	10 GWL-06	3/4" GALV LOCK WASHER	12	0.04 LBS							
	11 GN-06	3/4" GALV HEX NUT	12	0.12 LBS							
											-
						<u> </u>					
						14'-6"[4419.6]					
			Renad								
С			<u> HEELEN</u>	1999 All and an and a second							
			HEHHH	<u>HIHHH</u>	60 0 -						
									/		
			<u> Herender</u>	WW /	_						
							100000000000000000000000000000000000000	HARBEEDERHHROOM			
		$\langle \rangle$					76888888	38888977888888			
-) and the second			63363365/	19999888888999			
			A sel		le l	AAA	19888897	8888866688888			
		le la	¥,	· 1	$\overline{\mathcal{O}}$	4	198888	88868888888888			
			$\backslash \rangle$	I III			///2888	Allona			
			$\backslash \backslash $						~		
2		\frown		0	· · · · ·						
В		(5)			9 0 1 0						
			\ \ \ ^								
					y fo						
			\mathbf{k}								
		\frown	$\langle \langle \langle \rangle \rangle$				*				
		(7))				\backslash				
			$\langle \rangle$				\backslash				
			\				(2)				
			\frown /				\smile				
			(1)								
				VY O	TY						
Α				0	S of	These drawings and specifications are the	proprietary DRAWN BY:	SHEET:			
					<u> </u>	These drawings and specifications are the property of ANDREW CORPORATION and may only for the specific purpose authorized in Andrew Corporation.	y be used DI writing by CHECKED BY:	1 of 4	PART NUMBER: MC-PK14L-B Series		
						ALL DIMENSIONS ARE IN INCHES U.O.S. TOLERANCES UNLESS OTHERWISE SPECIFIED:	TP	NTS	Low Profile Co-Location Platform 14'-6"		
	NOTES:					$.X = \pm .12$ ANGLES	±2° 02/28/05	A36, A53, A500	ASSEMBLY DRAWING		
	1. PLATF	FORM FOR USE WITH Ø30" 1 O 5% ADDITIONAL HARDWARE	FO Ø60"	MONOPC	DLES.	$.XX = \pm .06$ FRACTIONS $.XXX = \pm .03$	±1/32 REVISION:	GALV A123			
	2. UP T	0 5% ADDITIONAL HARDWARE	INCLUDE	D.		REMOVE BURRS AND BREAK EDGES .005	E	WEIGHT		AND PARK, I	IL. 60462
	8	7	6		5	DO NOT SCALE THIS PRINT	3	1050.12 LBS			
	0	I	U		J	4	ა		۷.	I	



	MC-PK14L-B Series	A
	Low Profile Co-Location Platform 14'-6"	
A500	drawing thee ASSEMBLY DRAWING	
3	ORLAND PARK, IL. 60462	
BS	ANDREW ® U.S.A.	
	2 1	-

D

С

В

		8		7	6			5	ŧ	4	
	ITEM	PART NO.		DESCRIPTION		QTY.	WEIGHT				
	1	MC-PK14L-B	LOW	PROFILE CO-LOCATION	I PLATFORM KIT	1	1050.12 LBS				
	2	MT-219-H		HARDWARE KIT (Next	3 Items)	9					
	3	MT217.01		PIPE MOUNT PLA	TE	9	7.93 LBS				
	4	GUB-4240		1/2" X 2-1/2" X 4" GAL\	/ U-BOLT	18	0.56 LBS				
	5	GUB-4356		1/2" X 3-5/8" X 6" GAL\	/ U-BOLT	18	0.82 LBS				
D	6	MT-651		2.375" OD x 72" P	IPE	9	21.80 LBS	٩			

С

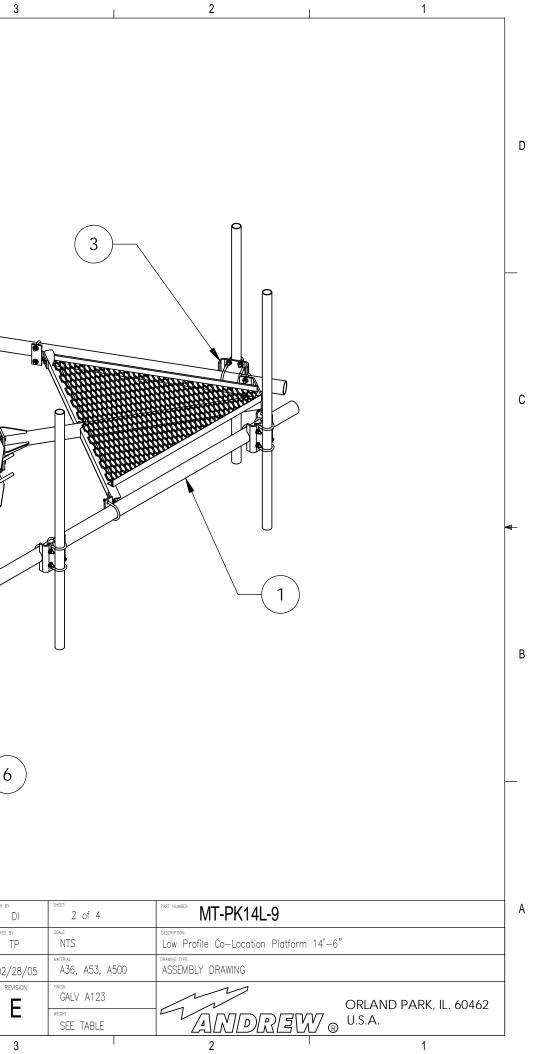
В

А

3

Ę	f f	4			3	
.98 LBS		DO NOT SCALE T	THIS PRINT		L	SEE TABLE
.75 LBS		.XXX= .03 REMOVE BURRS AND BRE	AK EDGES .005	7	REVISION:	GALV A123
.76 LBS		.X = .12 .XX = .06	ANGLES FRACTIONS	2° 1/32	DATE: 02/28/05	A36, A53, A500
EIGHT		Andre ALL DIMENSIONS ARE IN IN TOLERANCES UNLESS OTHER	CHES U.O.S.		CHEOKED BY: TP	scale: NTS
		These drawings and sp property of ANDREW CC only for the specific pu Andre	ecifications are the pro RPORATION and may be rpose authorized in wri	drawn by: DI	sheet: 2 of 4	

PLATFORM #	PIPE LENGTH	PIPE #	QTY.	WEIGHT
MC-PK14L-9-72	2.375" O.D. x 72" PIPE	MT-651	9	1375.76 LBS
MC-PK14L-9-96	2.375" O.D. x 96" PIPE	MT-651-96	9	1438.75 LBS
MC-PK14L-9-126	2.375" O.D. x 126" PIPE	MT-537	9	1520.98 LBS
8	7	6		



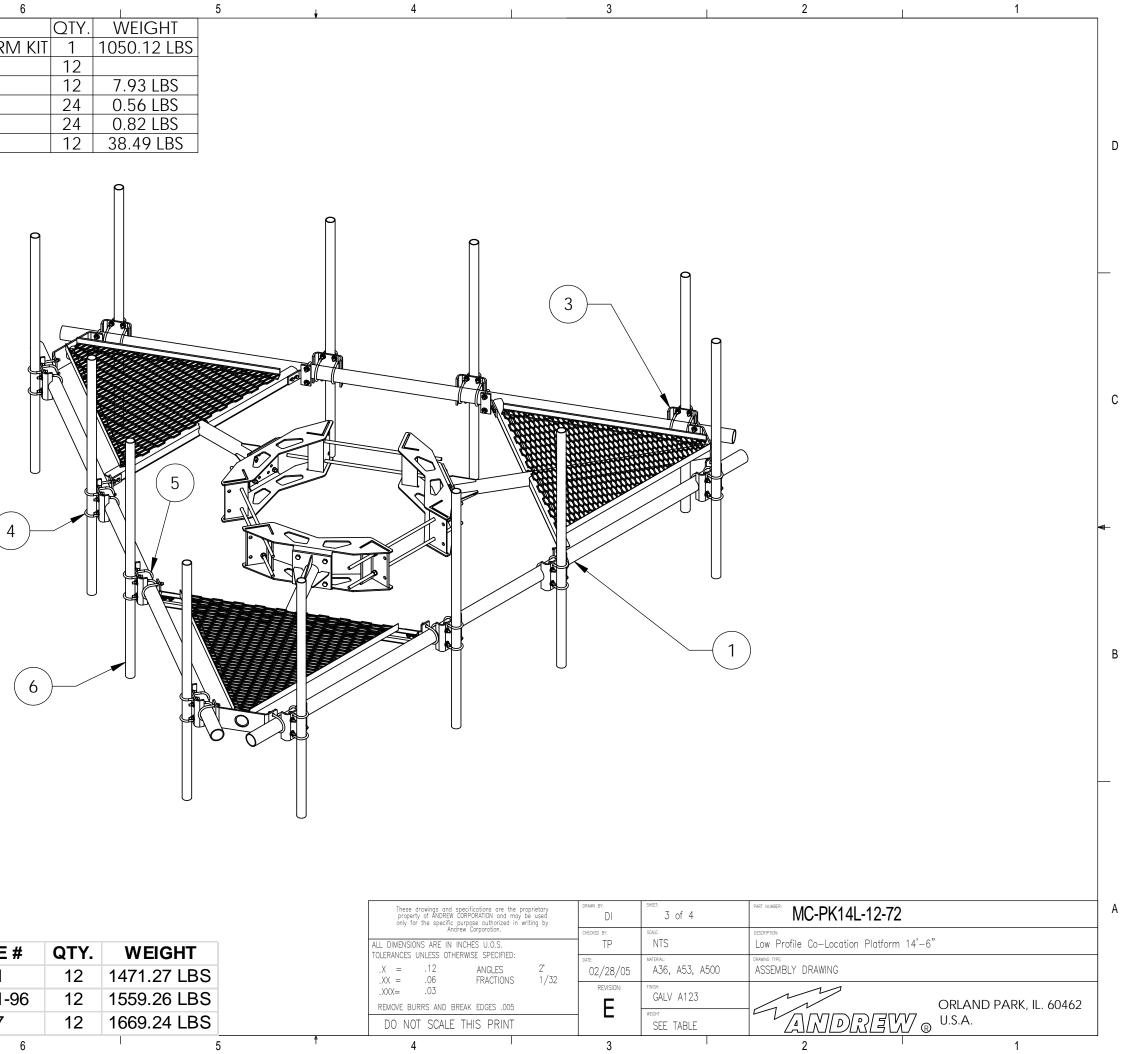
	8		7		6		
ITEM	PART NO.		DESC	RIPTION		QTY.	WEIGHT
1	MC-PK14L-B	LOW I	PROFILE CO-LC	CATION	PLATFORM KIT	1	1050.12 LBS
2	MT-219-H		HARDWARE K	IT (Next	3 Items)	12	
3	MT217.01		PIPE MO	UNT PLA	TE	12	7.93 LBS
4	GUB-4240		1/2" X 2-1/2" X	4" GALV	/ U-BOLT	24	0.56 LBS
5	GUB-4356		1/2" X 3-5/8" X	6" GALV	/ U-BOLT	24	0.82 LBS
6	MT-537		Ø2.375" O	D x 126"	PIPE	12	38.49 LBS

D

С

В

А



1

						only for the specific purpose authorized in wr Andrew Corporation.	riting by	DI
PLATFORM #	PIPE LENGTH	PIPE #	QTY.	WEIGHT		Andrew Corporation. ALL DIMENSIONS ARE IN INCHES U.O.S. TOLERANCES UNLESS OTHERWISE SPECIFIED:		CHECKED BY: TP
MC-PK14L-12-72	2.375" O.D. x 72" PIPE	MT-651	12	1471.27 LBS		.X = .12 ANGLES .XX = .06 FRACTIONS	2° 1/32	02/28/05
MC-PK14L-12-96	2.375" O.D. x 96" PIPE	MT-651-96	12	1559.26 LBS		.XXX= .03 REMOVE BURRS AND BREAK EDGES .005		REVISION:
MC-PK14L-12-126	2.375" O.D. x 126" PIPE	MT-537	12	1669.24 LBS		DO NOT SCALE THIS PRINT		- L
8	7	6		5	Ď	4		3

