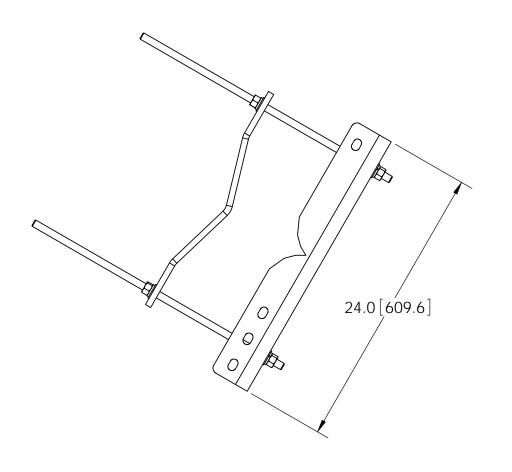
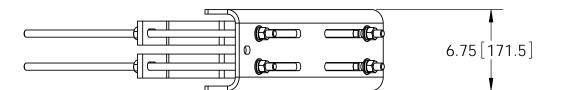
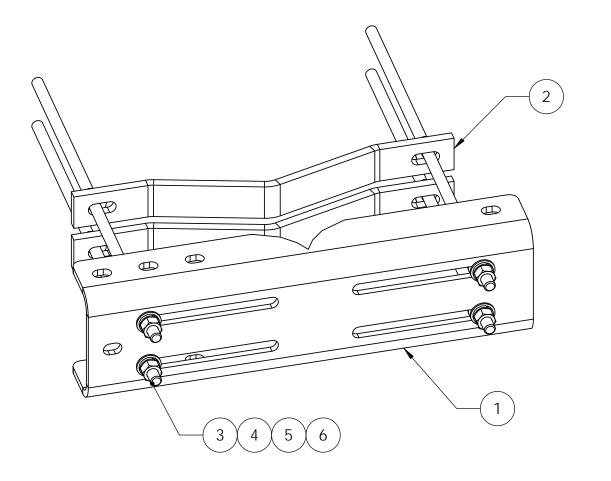
ITEM	PART NO.	DESCRIPTION		QTY.	WEIGHT	
1	MDLCS01	Lar	ge Universal Leg Channel	1	27.48 LBS	
2	MDLCS02	MDLC	MDLCS Half Clamp 6" - 12" 90deg		5.71 LBS	
3	MT-382-24	5.	/8" X 24" THREADED ROD	4	1.93 LBS	
4	GWF-05	5/8" GALV FLAT WASHER		12	0.00 LBS	
5	GWL-05	5.	/8" GALV LOCK WASHER	8	0.03 LBS	
6	GN-05	5/8" GALV HEX NUT		12	0.08 LBS	









NOTES:

- 1. ALL METRIC DIMENSIONS ARE IN BRACKETS.
 2. FITS 90° 6" TO 12" ANGLE, 60° 8" TO 16"
 ANGLE, 8" TO 16" OD LEGS

These drawings and specifications are the proprietary property of ANDREW CORPORATION and may be used only for the specific purpose authorized in writing by Andrew Corporation.	DRAWN BY: MSM	sheet: 1 of 2	PART NUMBER: MDL-CS-B
Andrew Corporation.	CHECKED BY:	SCALE:	DESCRIPTION:
ALL DIMENSIONS ARE IN INCHES U.O.S.	TP	NTS	Large Microwave Dish Channel Support Base Kit
TOLERANCES UNLESS OTHERWISE SPECIFIED:	DATE:	MATERIAL:	DRAWING TYPE:
$X = \pm .12$ ANGLES $\pm 2^{\circ}$	05/03/10	A36	ASSEMBLY DRAWING
$.XX = \pm .06$ FRACTIONS $\pm 1/32$ $.XXX = \pm .03$	REVISION:	FINISH:	11
7777	A	GALV A123	WESTCHESTER, IL. 60154
REMOVE BURRS AND BREAK EDGES .005		WEIGHT	
DO NOT SCALE THIS PRINT		48.27 LBS	

