	8	7 6		5
ITEM	PART NO.	DESCRIPTION	QTY.	WEIGHT
1	RMSSL01	30-60 Tieback Ringmount Weldment	3	38.91 LBS
2	RMSS01	RM-SS Tieback Angle	2	27.78 LBS
3	MT38240	5/8" X 40" GALV THREADED ROD	3	3.46 LBS
4	GWL-05	5/8" GALV LOCK WASHER	6	0.00 LBS
5	GN-05	5/8" GALV HEX NUT	6	0.04 LBS
6	GB-0520A	5/8" X 2" GALV BOLT KIT (A325)	4	0.27 LBS

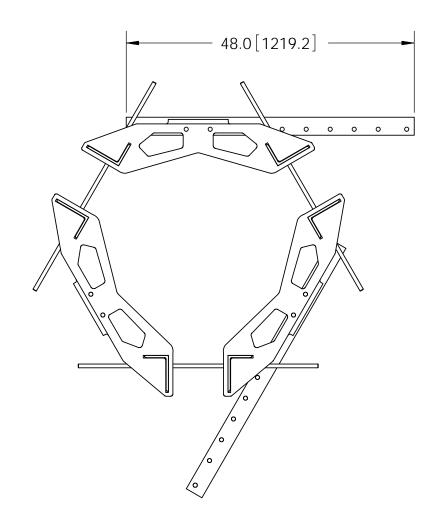
D

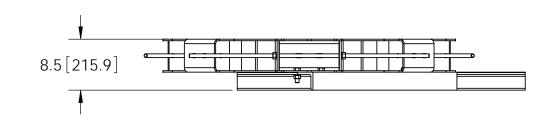
С

В

А

8



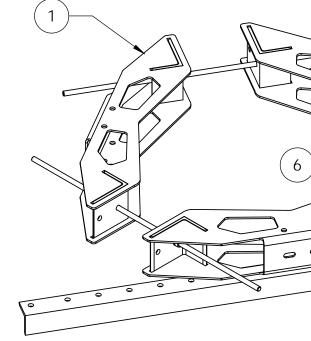


NOTES: 1. ALL METRIC DIMENSIONS ARE IN BRACKETS. 2. FITS MONOPOLES 30"-60". 3. FIELD CUT ALL-THREAD AS NEEDED.

7

6

5



4		[3	I		2		1		_
		REV.	ZONE			REVISIONS SCRIPTION		BY	DATE	-
		A				IAL RELEASE		MSM	10/23/12	
							° ° °	<u> </u>		-
	•					3	4 5			I
hese drawings and specifications ar of CommScope Inc. and may be u purpose authorized in writing	e the proprietary used only for the V CommScope Ii	property specific Cc.	/SM	1 of 1		RM-SS-L2				
ALL DIMENSIONS ARE IN I	NCHES U.O.S.	on its on the one	TP N	TS		M-SS Double 1	ïeBack			
$\begin{array}{rllllllllllllllllllllllllllllllllllll$	GLES =	= 2° DATE: = 1/32	/23/12 A	^{al:} 36, A529	drawing type: ASSEMBLY					1
.XX = ± .00 FRA .XXX= ± .03 REMOVE BURRS AND BRE		Rt	EVISION: FINISH G	ALV A123		()	MMSC		®]
DO NOT SCALE T				95.83 LBS		Hickory	, NC 28602	U.S.A.	-	
4		I	3		i	2		1		-