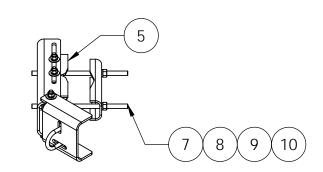
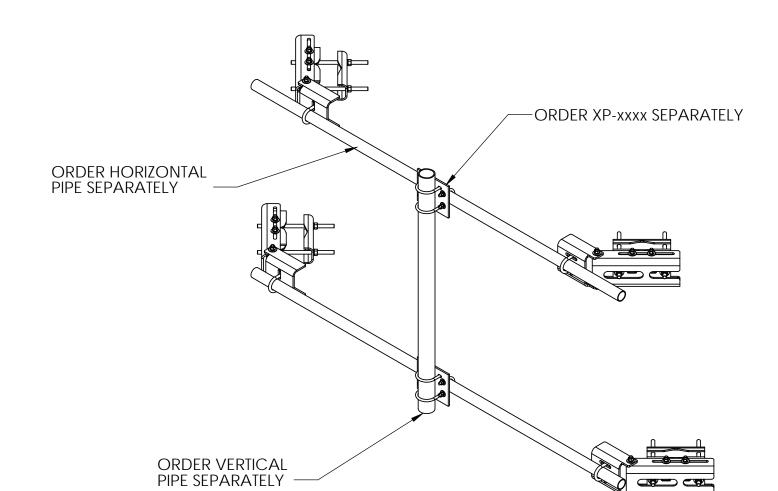
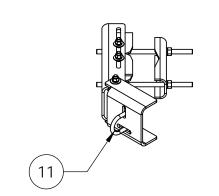
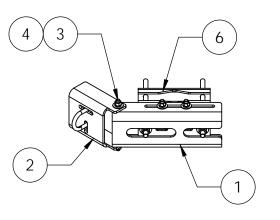
	8	7	6	
ITEM	PART NO.	DESCRIPTION	QTY.	WEIGHT
1	MTC9872.01	Channel Adapter	4	20.93 LBS
2	MTC9872.02	CHANNEL PIVOT BRACK	ET 4	12.43 LBS
3	GB-0520A	5/8" X 2" GALV BOLT KIT (A	325) 24	0.27 LBS
4	GWF-05	5/8" GALV FLAT WASHE	R 24	0.06 LBS
5	MTC9872.10	Mount	4	12.58 LBS
6	SMU2080.06	CLAMP PLATE	4	6.43 LBS
7	MT-384-16	3/4" X 16" GALV THREADED	ROD 8	1.99 LBS
8	GWF-06	3/4" GALV FLAT WASHE	R 16	0.10 LBS
9	GWL-06	3/4" GALV LOCK WASHE	ER 16	0.09 LBS
10	GN-06	3/4" GALV HEX NUT	24	0.04 LBS
11	GUB52440	5/8" X 2-1/2" X 4" GALV U-E	OLT 4	0.56 LBS

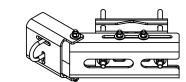
REVISIONS					
REV.	ZONE	DESCRIPTION	BY	DATE	
А		initial release	MSM	06/14/12	











## RR-FM-B IN USE

NOTES:
1. ALL METRIC DIMENSIONS ARE IN BRACKETS.

These drawings and specifications are the proprietary property of CommScope Inc. and may be used only for the specific purpose authorized in writing by CommScope Inc.	DRAWN BY:  MSM
ALL DIMENSIONS ARE IN INCHES U.O.S.	CHECKED BY:
TOLERANCES UNLESS OTHERWISE SPECIFIED: $X = \pm .12$ $ANGLES \pm 2^{\circ}$ $XX = \pm .06$ $FRACTIONS \pm 1/32$	06/14/12
.XXX= ± .03  REMOVE BURRS AND BREAK EDGES .005	REVISION:
DO NOT SCALE THIS PRINT	^

rty ic	DRAWN BY: MSM	SHEET: 1 of 1	PART NUMBER: RR-FM-B		
	CHECKED BY:	scale: NTS	DESCRIPTION: Universal Face Mount Base Kit		
2	06/14/12	A36, A53	DANING TYPE: ASSEMBLY DRAWING		
	REVISION:	FINISH: GALV A123	COMMSCOPE°		
		246.24 LBS	Hickory, NC 28602 U.S.A.		