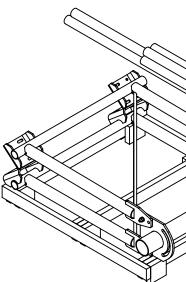
	8	7	6		5	ŧ	4
ITEM	PART NO.	DESCRIPTI	ON	QTY.	WEIGHT	NOTE NO.	٨
1	SFG23PK	SFG23 FRAM	E / HK	1	245.72 LBS		<u> </u>
2	SFG23xxSB	STEEL BUNDLE FOR	SFG23 SERIES	1	-		
3	SFG234HK	HARDWARE KIT FOR	SFG23 SERIES	1	203.20 LBS		

		3		2	1		1
				REVISIONS			
[REV.	ECN		DESCRIPTION		BY	DATE
ſ	А	8000007122		INITIAL RELEASE		MSM	03/19/15
[В	8000007442		ADD 6 ANTENNA VERSIONS TO TAB	LE	MSM	03/20/15
ſ	С	8000007959	ι ι	JPDATE HARDWARE PER FIRST ARTICAL	BUILD	MSM	04/30/15
ſ	D	8000008268		UPDATE BALLOONS, ADD DETAILS D	& E	MSM	05/20/15
[E	8000011978	R	EDESIGN OF SECTOR FRAME ARM WELI	DMENT	DRR	01/11/16
[F	8000015327	SH6 A	DD TIEBACK INFO; SH7 & 8 UPDATED IN	STALL INSTR	RJC	7/27/2016
ſ	G	8000016253		ADDED DIAGONALS TO SUPPORT AR	:MS	DRR	12/20/16
[Н	8000020628		CHANGED HARDWARE KIT		DRR	03/01/17
[J	8000024655	A	JUSTED WEIGHT OF SFG23PK AND ALL	TOTALS	DRR	07/07/17



 $\overline{\mathbf{A}}$

SFG23 SERIES TABLE

		1	
PART NO.	DESCRIPTION	PIPE BUNDLE	TOTAL WEIGHT
SFG23-10-4-96	SECTOR FRAME 10'-8" FACE, (4) 96" ANTENNA PIPE	SFG2310496SB	615 LBS
SFG23-10-4-126	SECTOR FRAME 10'-8" FACE, (4) 126" ANTENNA PIPE	SFG23104126SB	646 LBS
SFG23-12-4-96	SECTOR FRAME 12'-8" FACE, (4) 96" ANTENNA PIPE	SFG2312496SB	630 LBS
SFG23-12-4-126	SECTOR FRAME 12'-8" FACE, (4) 126" ANTENNA PIPE	SFG23124126SB	660 LBS
SFG23-14-4-96	SECTOR FRAME 14'-8" FACE, (4) 96" ANTENNA PIPE	SFG2314496SB	645 LBS
SFG23-14-4-126	SECTOR FRAME 14'-8'' FACE, (4) 126'' ANTENNA PIPE	SFG23144126SB	675 LBS
SFG23-10-3-96	SECTOR FRAME 10'-8" FACE, (3) 96" ANTENNA PIPE	SFG2310396SB	584 LBS
SFG23-10-3-126	SECTOR FRAME 10'-8" FACE, (3) 126" ANTENNA PIPE	SFG23103126SB	606 LBS
SFG23-12-3-96	SECTOR FRAME 12'-8" FACE, (3) 96" ANTENNA PIPE	SFG2312396SB	599 LBS
SFG23-12-3-126	SECTOR FRAME 12'-8" FACE, (3) 126" ANTENNA PIPE	SFG23123126SB	621 LBS
SFG23-14-3-96	SECTOR FRAME 14'-8" FACE, (3) 96" ANTENNA PIPE	SFG2314396SB	614 LBS
SFG23-14-3-126	SECTOR FRAME 14'-8" FACE, (3) 126" ANTENNA PIPE	SFG23143126SB	636 LBS
SFG23-10-B	SECTOR FRAME 10'-8" FACE, NO ANTENNA PIPE	SFG2310SB	524 LBS
SFG23-12-B	SECTOR FRAME 12'-8" FACE, NO ANTENNA PIPE	SFG2312SB	538 LBS
SFG23-14-B	SECTOR FRAME 14'-8" FACE, NO ANTENNA PIPE	SFG2314SB	552 LBS

6

5

NOTES:

8

D

С

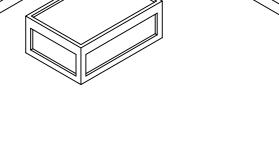
В

А

7

1. CUSTOMER ASSEMBLY SHEETS 2-8. 2. FITS TOWERS LEGS UP TO 8" OD, 8" ANGLE 60°, AND 6" ANGLE 90°.

These drawings and specifications are the proprietary	DRAWN BY:	SHEET:	PART NUMBER: SFG23 SERIES	ŀ
These drawings and specifications are the proprietary property of CommScope Inc. and may be used only for the specific purpose authorized in writing by CommScope Inc.	MSM			
ALL DIMENSIONS ARE IN INCHES U.O.S.	CHECKED BY: TP	NTS	SEE TABLE	
TOLERANCES UNLESS OTHERWISE SPECIFIED: $X = \pm .12$ ANGLES $\pm 2^{\circ}$ $XX = \pm .06$ FRACTIONS $\pm 1/32$	DATE: 03/02/15	see table	DRAWING TYPE: ASSEMBLY DRAWING	
.XXX= ± .03	REVISION:	finish: N/A	COMMSCOPF®	
REMOVE BURRS AND BREAK EDGES .005	J	WEIGHT		
DO NOT SCALE THIS PRINT		N/A	Hickory, NC 28602 U.S.A.	
4	3		2 1	



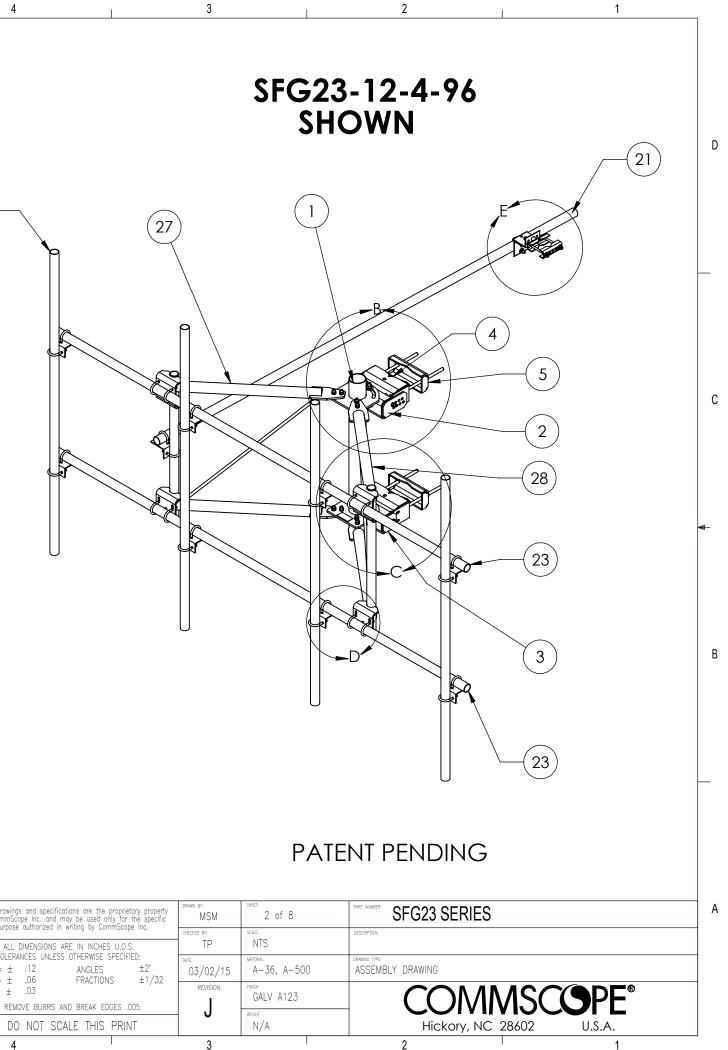
PATENT PENDING

С

В

D

		8	, 7 j 6	i		5
	ITEM	PART NO.	DESCRIPTION	QTY.	WEIGHT	NOTE NO.
	1	SFG2302	ARM MOUNT WELDMENT	1	59.80 LBS	
	2	SFG2303	TOP TAPER BRACKET	1	22.61 LBS	
	3	SFG2304	LOWER TAPER BRACKET	1	19.17 LBS	
	4	SFG2305	TOWER SADDLE FRONT CLAMP	2	22.85 LBS	
6	5	SFG2306	BACK TOWER CLAMP WELDMENT	2	12.70 LBS	
D	6	SAB01	FORMED CLAMP	2	1.35 LBS	
	7	XA2020.01	CROSS OVER ANGLE	11	2.65 LBS	
	8	OS15034	3/4" X 1-1/2" OFFSET COLLAR	1	0.14 LBS	
	9	MT38420	3/4" X 20" GALV THREADED ROD	4	2.49 LBS	
	10	GWF-06	3/4" GALV FLAT WASHER	10	0.10 LBS	
	11	GWL-06	3/4" GALV LOCK WASHER	8	0.04 LBS	
	12	GN-06	3/4" GALV HEX NUT	12	0.15 LBS	
	13	GUB-4240	1/2" X 2-1/2" X 4" GALV U-BOLT	27	0.56 LBS	
	14	GB-0414A	1/2" X 1-1/2" GALV BOLT KIT (A325)	1	0.13 LBS	
	15	GB-0426A	1/2" X 2-3/4" GALV BOLT KIT (A325)	1	0.20 LBS	
	16	MT-379-8	1/2" X 8" GALV THREADED ROD	2	0.44 LBS	
	17	GWF-04	1/2" GALV FLAT WASHER	4	0.03 LBS	
С	18	GWL-04	1/2" GALV LOCK WASHER	4	0.01 LBS	
	19	GN-04	1/2" GALV HEX NUT	4	0.04 LBS	
	20	GUB-5456	5/8" X 4-5/8" X 6½" GALV U-BOLT	2	1.42 LBS	
	21	MT-651-150	PIPE, 2-3/8"OD X 150" GALV	1	36.01 LBS	
	22	MT-xxxx	Ø2.375" OD PIPE	-	-	1
	23	FACE PIPE	ϕ 2.375"OD PIPE (SEE TABLE)	2	46.02 LBS	
-	24	GB-0624A	3/4" X 2-1/2" GALV BOLT KIT (A325)	2	0.47 LBS	
	25	GB-0520A	5/8" X 2" GALV BOLT KIT (A325)	4	0.26 LBS	
	26	GB-05225	5/8" X 2-1/4" GALV BOLT KIT	8	0.28 LBS	
	27	SFG2367L	SECTOR FRAME ARM LEFT WELDMENT	1	81.38 LBS	
	28	SFG2367R	SECTOR FRAME ARM RIGHT WELDMENT	1	81.38 LBS	



SFG23 SERIES PIPE CHART

PART NO.	DESCRIPTION	FACE PIPE	ANTENNA PIPE
SFG23-10-x-96	SECTOR FRAME 10'-8" FACE, 96" ANTENNA PIPE	SFG23126	MT-651-96
SFG23-10-x-126	SECTOR FRAME 10'-8" FACE, 126" ANTENNA PIPE	SFG23126	MT-537
 SFG23-12-x-96	SECTOR FRAME 12'-8" FACE, 96" ANTENNA PIPE	SFG23150	MT-651-96
SFG23-12-x-126	SECTOR FRAME 12'-8" FACE, 126" ANTENNA PIPE	SFG23150	MT-537
SFG23-14-x-96	SECTOR FRAME 14'-8" FACE, 96" ANTENNA PIPE	SFG23174	MT-651-96
SFG23-14-x-126	SECTOR FRAME 14'-8" FACE, 126" ANTENNA PIPE	SFG23174	MT-537

6

5

hese drawings and specifications are the proprietary property of CommScope Inc. and may be used only for the specific purpose authorized in writing by CommScope Inc. ALL DIMENSIONS ARE IN INCHES U.O.S. TOLERANCES UNLESS OTHERWISE SPECIFIED: $X = \pm .12$ $XX = \pm .06$ $XXX = \pm .03$

〔22〕

NOTES:

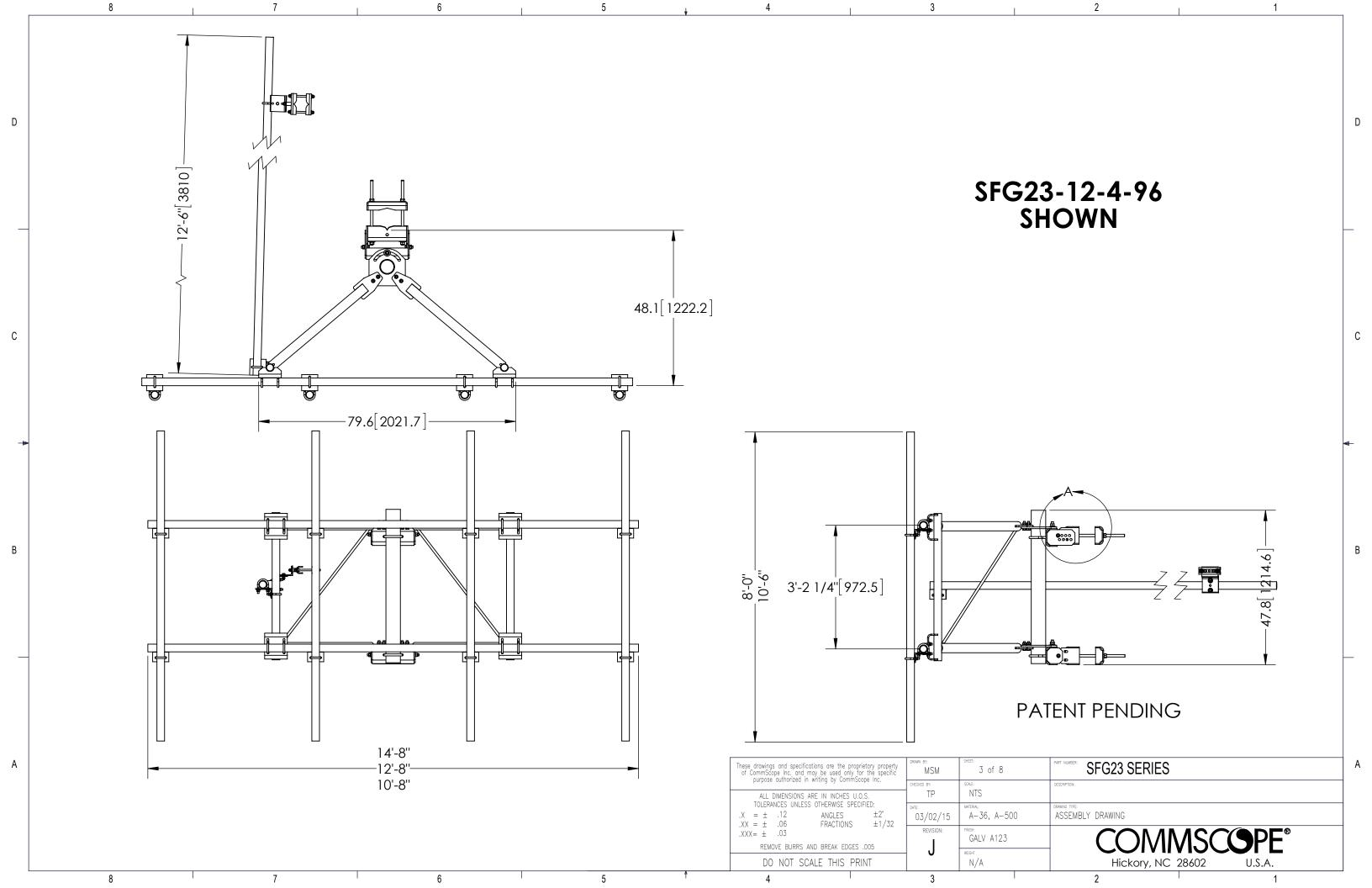
8

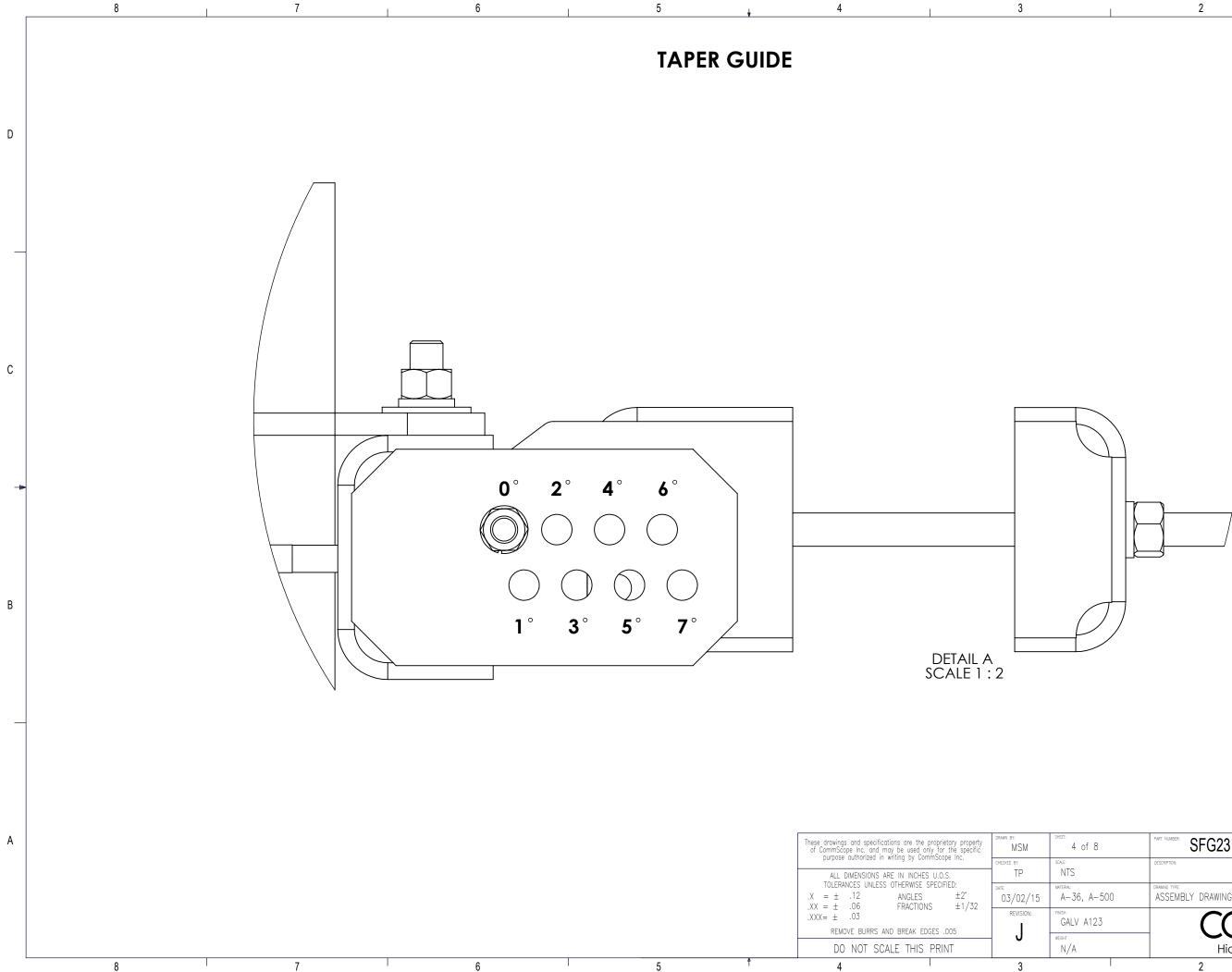
В

А

1. SEE PIPE CHART.

7





F	SFG23 SERIES	А
c	description:	
	draming type: ASSEMBLY DRAWING	
3	COMMSCOPE [®]	
	Hickory, NC 28602 U.S.A.	
	2 1	

PATENT PENDING

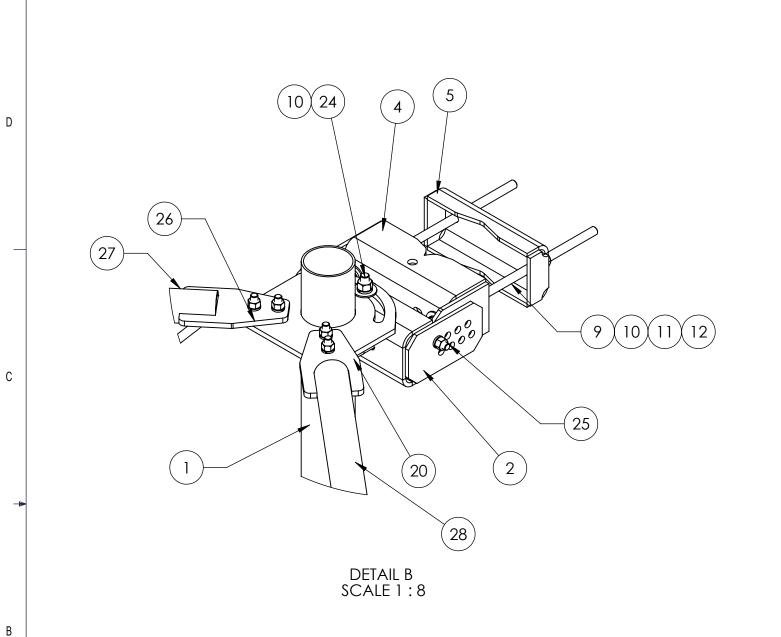
D

С

В

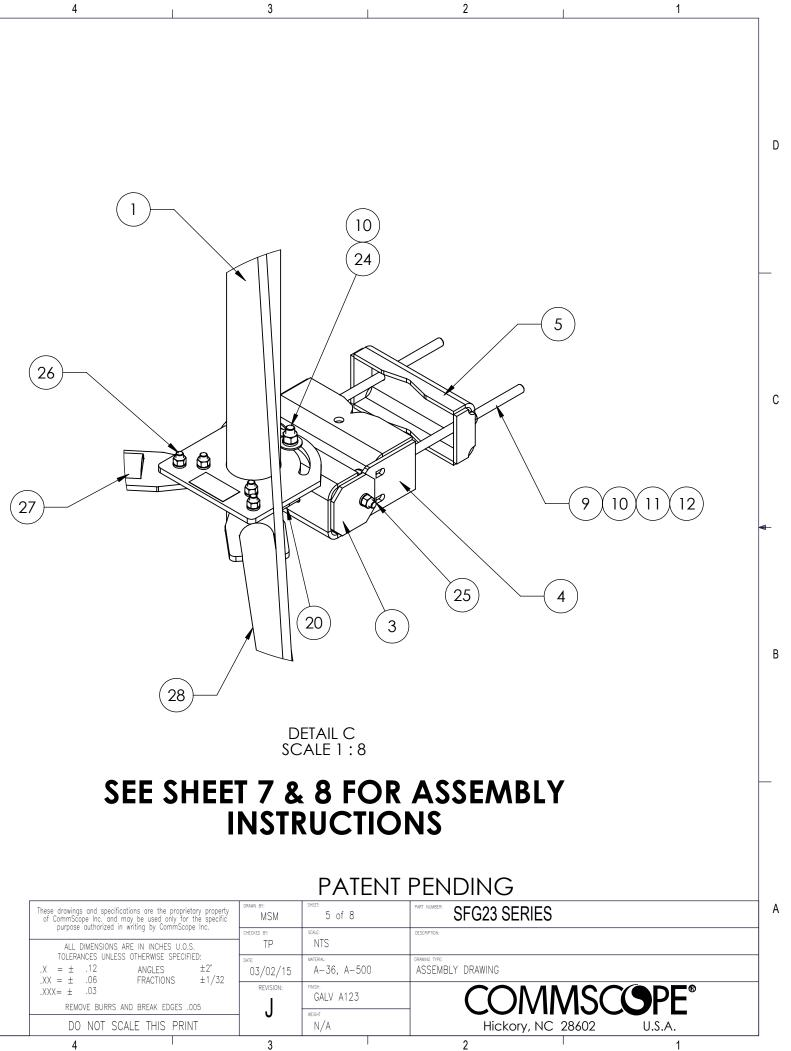
1

1



А

SEE SHEETS 7 & 8 FOR ASSEMBLY **INSTRUCTIONS**



			PAIE
These drawings and specifications an of CommScope Inc. and may be u purpose authorized in writing b	e the proprietary property sed only for the specific	drawn by: MSM	sheet: 5 of 8
ALL DIMENSIONS ARE IN I	NCHES U.O.S.	CHECKED BY: TP	scale: NTS
	WISE SPECIFIED: SLES ±2° CTIONS ±1/32	DATE: 03/02/15	A-36, A-500
.XXX = ± .03 REMOVE BURRS AND BRE	,	REVISION:	GALV A123
DO NOT SCALE T	HIS PRINT	J	weight N/A
4		3	

