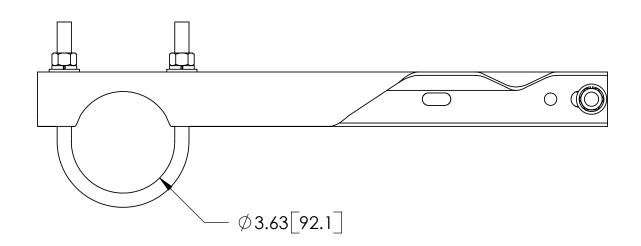
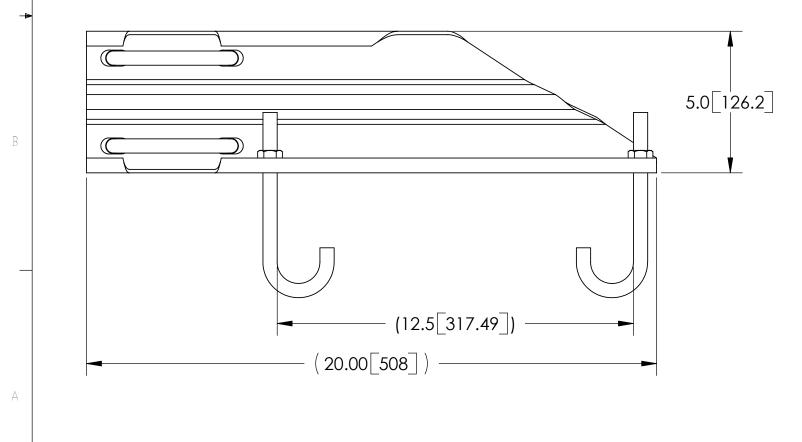
| | | 8 | | 7 | 6 | | I | 5 | ŧ |
|----|------|------------|-------|---------------------------|--------------|------|----------|---|---|
| | ITEM | PART NO. | | DESCRIPTION | | QTY. | WEIGHT | | |
| | 1 | WBLB123.07 | 12" W | AVEGUIDE BRIDGE SUPP | PORT BRACKET | 1 | 4.71 LBS | | |
| | 2 | GUB-4356 | | 1/2" X 3-5/8" X 6" GALV l | J-BOLT KIT | 2 | 0.83 LBS | | |
| | 3 | WB-JB-6 | | 1/2'' J-BOLT | | 2 | 0.50 LBS | | |
| | 4 | GWF-04 | | 1/2" GALV FLAT WA | SHER | 2 | 0.01 LBS | | |
| _ | 5 | GWL-04 | | 1/2" GALV LOCK WA | ASHER | 2 | 0.00 LBS | | |
| IJ | 6 | GN-04 | | 1/2" GALV HEX N | UT | 2 | 0.01 LBS | | |

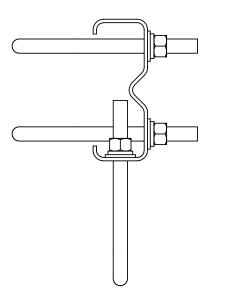




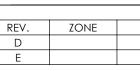
1. ALL METRIC DIMENSIONS ARE IN BRACKETS.

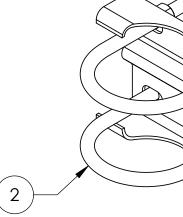
8 7 6

NOTES:



| These drawings and specifications are property of ANDREW CORPORATION and only for the specific purpose authorize Andrew Corporation. | DRAWN BY: | sheet: 1 of 1 | |
|---|-----------|------------------|----------------------|
| Andrew Corporation. | | CHECKED BY: | SCALE: |
| ALL DIMENSIONS ARE IN INCHES U.O.S. TOLERANCES UNLESS OTHERWISE SPECIFI | ED. | TP | NTS |
| | | DATE: | MATERIAL: |
| $X = \pm .06$ ANGLES $XX = \pm .03$ FRACTIO | ±2° | 3/8/05 | A36 |
| $.XX = \pm .03$ FRACTIO $.XXX = \pm .010$ | NS ±1/32 | REVISION: | FINISH: GALV A123 |
| REMOVE BURRS AND BREAK EDGES .C | F | | |
| DO NOT SCALE THIS PRIM | JT. | | |
| DO NOT SCALE THIS FRI | NI | | 7.81 LBS |
| 4 | | 3 | |





6 5 4

| REVISIONS DESCRIPTION BY NEW DESIGN DI 03/08/05 REPLACE WBLB12306 WITH WBLB12307 ACG 08/28/07 | 2 | | 1 | |
|---|---------------------------------|--------|----------|--|
| NEW DESIGN DI 03/08/05 REPLACE WBLB12306 WITH WBLB12307 ACG 08/28/07 | | | | |
| REPLACE WBLB12306 WITH WBLB12307 ACG 08/28/07 | | | | |
| | | | | |
| | REPLACE WBLB12306 WITH WBLB1230 |)7 ACG | 08/28/07 | |
| | | | | |

| rawn by: DI | sheet: 1 of 1 | PART NUMBER: WB-LBI2-3 |
|------------------------|------------------|--|
| hecked by: TP | scale: NTS | 12" WAVEGUIDE BRIDGE SUPPORT BRACKET KIT |
| ^{ate:} 3/8/05 | A36 | BRANIC TYPE: ASSEMBLY DRAWING |
| REVISION: | GALV A123 | ORLAND PARK, IL. 60462 |
| E | 7.81 LBS | ANDREW ® U.S.A. |
| 3 | | 2 1 |

B