

Product Classification

Twin Quadplexer, dc bypass on port 4, with 4.3-10 connectors

- Industry leading PIM performance
- Twin configuration
- New 4.3-10 connectors for improved PIM performance and size reduction
- Suitable for feeders cables reduction

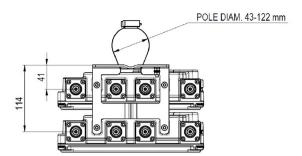
Product Type	Quadplexer
General Specifications	
Product Family	CBC7182126
Color	Gray
Modularity	2-Twin
Mounting	Pole   Wall
Mounting Pipe Hardware	Band clamps (2)
RF Connector Interface	4.3-10 Female
RF Connector Interface Body Style	Medium neck
Dimensions	
Height	210 mm   8.268 in
Width	250 mm   9.843 in
Depth	141 mm   5.551 in
Mounting Pipe Diameter Range	42.6-122 mm

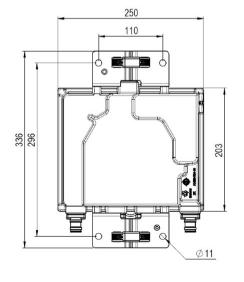
# Outline Drawing

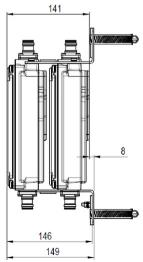
Page 1 of 4



©2025 ANDREW, an Amphenol company. All rights reserved. Amphenol and ANDREW are registered trademarks of Amphenol and/or its affiliates in the U.S. and other countries. All product names, trademarks and registered trademarks are property of their respective owners. Revised: March 20, 2025







# Electrical Specifications

Impedance	50 ohm
License Band, Band Pass	APT 700   CEL 850   CEL 900   DCS 1800   EDD 800   IMT 2100   IMT 2600   LMR 800   LMR 900

#### Electrical Specifications, dc Power/Alarm

dc/AISG Pass-through, combiner	Branch 4
dc/AISG Pass-through, demultiplexer	Branch 4
Lightning Surge Current	5 kA
Lightning Surge Current Waveform	8/20 waveform

### Electrical Specifications, AISG

**AISG Carrier** 

2176 KHz ± 100 ppm

Page 2 of 4



©2025 ANDREW, an Amphenol company. All rights reserved. Amphenol and ANDREW are registered trademarks of Amphenol and/or its affiliates in the U.S. and other countries. All product names, trademarks and registered trademarks are property of their respective owners. Revised: March 20, 2025

Insertion Loss, maximum	0.5 dB
Return Loss, minimum	10 dB

#### **Electrical Specifications**

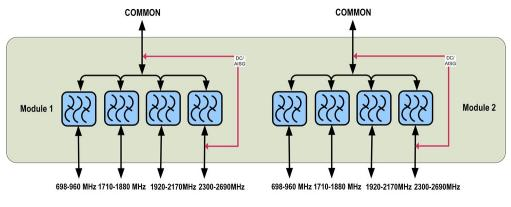
Sub-module	1   2	1   2	1   2	1   2
Branch	1	2	3	4
Port Designation	PORT 1 698-960	PORT 2 1710-1880	PORT 3 1920-2170	PORT 4 2300-2690
License Band	APT 700, Band Pass CEL 850, Band Pass CEL 900, Band Pass EDD 800, Band Pass LMR 800, Band Pass LMR 900, Band Pass	DCS 1800, Band Pass	IMT 2100, Band Pass	IMT 2600, Band Pass

### Electrical Specifications, Band Pass

Frequency Range, MHz	698-960	1710-1880	1920-2170	2300-2690
Insertion Loss, typical, dB	0.1	0.2	0.2	0.15
Return Loss, minimum, dB	18	18	18	18
Return Loss, typical, dB	20	20	20	20
Isolation, minimum, dB	50	50	50	50
Input Power, RMS, maximum, W	300	300	300	200
3rd Order PIM, typical, dBc	-160	-160	-160	-160
3rd Order PIM Test Method	Two +43 dBm carriers	Two +43 dBm carriers	Two +43 dBm carriers	Two +43 dBm ca

Two +43 dBm carriers Two +43 dBm carriers Two +43 dBm carriers Two +43 dBm carriers

### Block Diagram



### Mechanical Specifications

#### Wind Speed, maximum

216 km/h (134 mph)



©2025 ANDREW, an Amphenol company. All rights reserved. Amphenol and ANDREW are registered trademarks of Amphenol and/or its affiliates in the U.S. and other countries. All product names, trademarks and registered trademarks are property of their respective owners. Page 3 of 4

### Environmental Specifications

Operating Temperature	-40 °C to +65 °C (-40 °F to +149 °F)
Relative Humidity	15%-100%
Corrosion Test Method	IEC 60068-2-11, 30 days
Ingress Protection Test Method	IEC 60529:2001, IP67
Vibration Test Method	IEC 60068-2-6
Dackaging and Mojepts	

#### Packaging and Weights

IncludedMounting hardwareWeight, net10 kg | 22.046 lb

Page 4 of 4



©2025 ANDREW, an Amphenol company. All rights reserved. Amphenol and ANDREW are registered trademarks of Amphenol and/or its affiliates in the U.S. and other countries. All product names, trademarks and registered trademarks are property of their respective owners. Revised: March 20, 2025