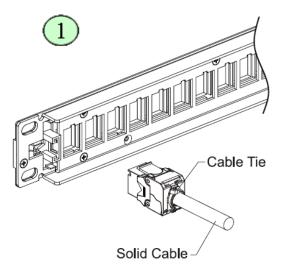
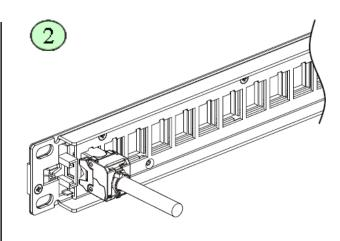
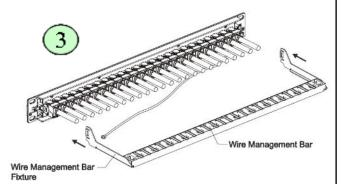
ASSEMBLY INSTRUCTION



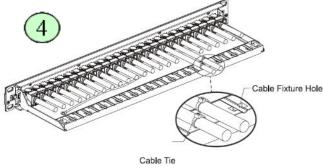
> Terminate cable on each RJ45 jack.



> Locate the RJ45 jacks into the panel.



- First assemble the cable management bar.
- Insert the cable management bar into panel.



- Fix the cables to the cable management bar with cable ties.
- > Connect the grounding wire to the rack.



