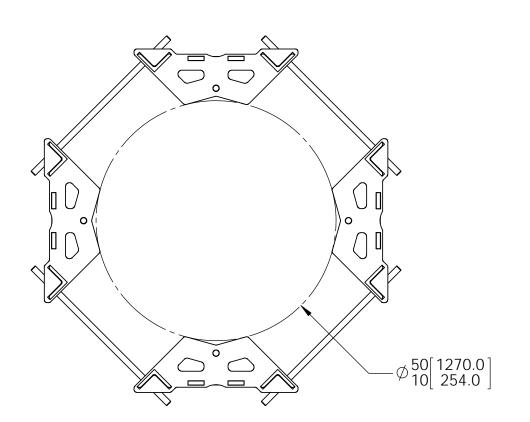
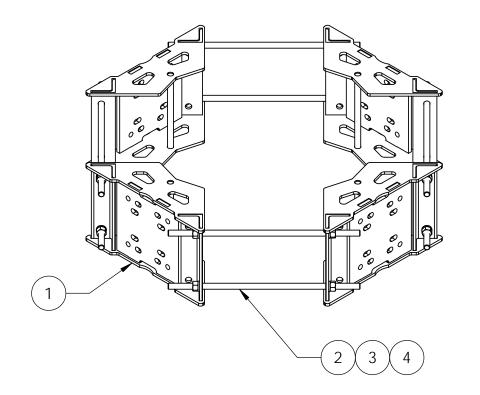
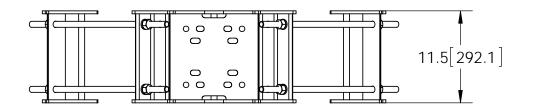
	8	1 /	6			5
ITEM	PART NO.	DESCRIPTION	QTY.	WEI	GHT	
1	RM1030405	10-30 4 SECTOR RM WL	DMNT 4	45.99	9 LBS	B
2	MT38424	3/4" X 24" GALV THREADI	ED ROD 8	2.99	LBS	
3	GWL-06	3/4" GALV LOCK WAS	SHER 16	0.04	LBS	
4	GN-06	3/4" GALV HEX NU	IT 16	0.15	LBS	
5	MT38440	3/4" X 40" ALLTHREAD (GALV 8	4.98	LBS	NOT SHOWN
	MT38424 GWL-06 GN-06	3/4" X 24" GALV THREADI 3/4" GALV LOCK WAS 3/4" GALV HEX NU	ED ROD 8 SHER 16 IT 16	2.99 0.04 0.15	LBS LBS LBS	

REVISIONS									
REV.	ECN	DESCRIPTION	BY	DATE					
Α		initial release	MSM	07/11/13					
В	8000018961	UPDATED RINGMOUNT WELDMENT TO RM1030405	DRR	1/10/17					







A NOTES:

- 1. ALL METRIC DIMENSIONS ARE IN BRACKETS.
 2. FITS POLE OD'S 10" 50".
 3. USE MT38440 FOR POLE OD 30" 50".
 4. CUT THREADED RODS AS NEEDED AFTER ASSEMBLY.

These drawings and specifications are the proprietary property of CommScope Inc. and may be used only for the specific purpose authorized in writing by CommScope Inc.	DRAWN BY: MSM	sheet: 1 of 1	MC-RM1050-4	
ALL DIMENSIONS ARE IN INCHES U.O.S.	CHECKED BY:	scale: NTS	4 SECTOR RINGMOUNT Ø10" – Ø50" POLE	
TOLERANCES UNLESS OTHERWISE SPECIFIED: $X = \pm .12$ ANGLES $\pm 2^{\circ}$ $XX = \pm .06$ FRACTIONS $\pm 1/32$	DATE: 07/11/13	MATERIAL: A36	DRAWING TYPE: ASSEMBLY DRAWING	
.XX = ± .00 FRACTIONS 11/32 .XXX= ± .03 REMOVE BURRS AND BREAK EDGES .005	REVISION:	GALV A123	COMMSCSPF®	
DO NOT SCALE THIS PRINT	ן ט	340.30 LBS	Hickory, NC 28602 U.S.A.	